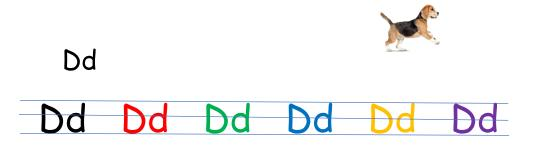
YEAR 1 WORKSHEET:3 SOLUTION

NAME:

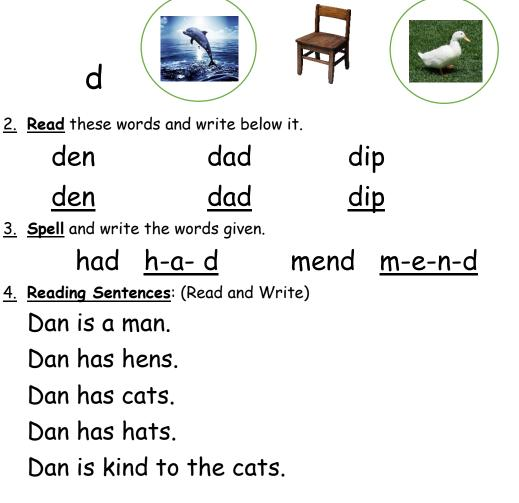
LITERACY

Strand	Shared reading
Sub-Strand	Phonics (seven parts)
Content Learning	Students will be able to recognize the sounds and blend
Outcomes	them to say the whole word.

1. Rainbow Letters: Write each of the letters five times with different colours.



Circle the pictures with the beginning sound given.



Dan is kind to the hens. The cats and hens like Dan. Why do the cats and hens like Dan? Song and Action:

Action: Beat hands up and down as if playing a drum and say d d d.

Song: I play on my drum with a d d, d d d, d d d.

I play on my drum with a d d d, d d drum.

(Tune: The wheels on the bus ...)

<u>Shared R</u>	<u>eading:</u>		<u>The</u>	Lad		
New word	ds:	lad	dad	ba	d	sad
			The	has	۵	
<u>Story:</u>		The lad.				
		The dad	•			
		The dad	has a	lad.		
		The lad	has a	dad.		
		The lad	is bad	•		
		The dad	is ma	d.		
		The lad	is sad			
		The dad	has a	sad la	d.	
<u>Writing</u> :	Complete	the sent	ences	with the	ese n	vords.
	dad	lad		bad	Т	⁻ he
т	he <u>dad</u> h	as a <u>lad</u>	•			
Ţ	<u>he</u> lad is	<u>bad</u> .				

YEAR 1 WORKSHEET:3

NAME:

NUMERACY

Strand	Numbers
Sub- Strand	Whole numbers (Number names up to 20)
Content Learning	Students should be able to identify the numbers up to
Outcomes	20

Notes


10	11	12	13	14	15
Ten	Eleven	Twelve	thirteen	fourteen	fifteen
16	17	18	19	20	
Sixteen	Seventeen	Eighteen	Nineteen	twenty	

<u>Activity</u>

1. Write the missing numbers.

1	2		4	6		8		10
11		13			17		19	

2. Count the circles and fill in the numerals in the box.



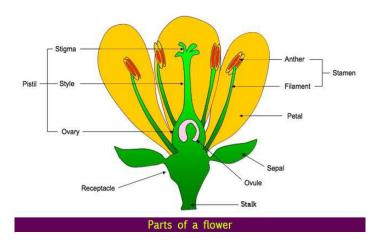
YEAR 1 WORKSHEET: 3 NAME: ___

NAME: _____

ELEMENTARY SCIENCE

Strand	Living Things
Sub-Strand	Flowers
Content Learning	Students should be able to identify the names and features
Outcomes	of some flowers.

<u>Notes:</u>



Activity:

A. Look at the pictures and circle the correct name of each flower.

Daisy Hibiscus Ro	se
Frangipani Marigold	Hibiscus
Sunflower Rose	Zinnia
Butter cup Blue bells	Water Lily

B. Study the pictures of flowers given and complete the table.



Name	Colour of petals	Smell/ No smell
Marigold		
Sun flower		
Jasmine		
Blue bells		

C. Colour these flowers.




YEAR 1 WORKSHEET: 3

NAME: _____

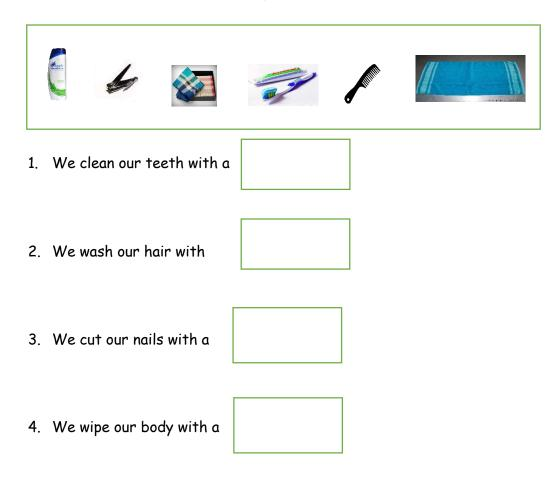
HEALTHY LIVING

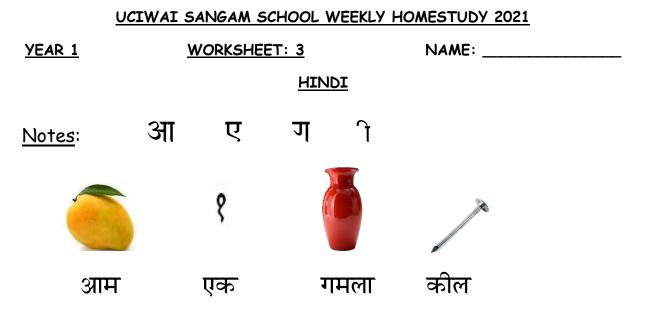
Strand	Personal hygiene
Sub-Strand	Keeping ourselves clean and tidy every day.
Content Learning	Students will be able to learn the importance of keeping
Outcomes	themselves clean and tidy every day.
Activity:	

A. Match each part of the body with the items that keeps them clean and tidy.



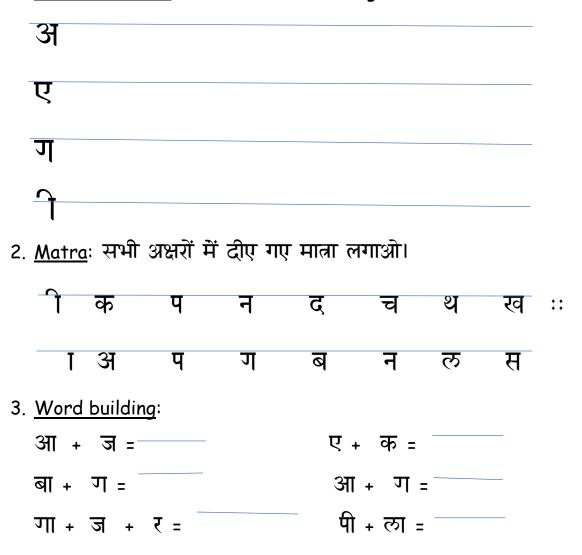
B. Fill in the blanks with the correct picture from the box.





Activity:

1. <u>Rainbow letters</u>: Write five times using five different colours.



4. <u>Reading:</u> <u>आम ही आम</u> छ: साल की लड़की, भर कर लाई टोकरी । टोकरी में आम है, नहीं बताती दाम । हमें बुलाती लड़की, दिखा-दिखा कर टोकरी । हम को देती आम है, नहीं बताती नाम है । नाम नहीं अब पूछना, हम को आम है चूसना –

5. <u>Matching</u>:





नल

तारा

ताला

YEAR 1 WORK SHEET: 3 NAME:

SOCIAL STUDIES

Strand	Myself and others
Sub-Strand	My family and I
Content Learning	Students will be able to learn about the
Outcomes	different roles they play in their families.

<u>Notes:</u>

I belong to a family.

My family is made up of father, mother, brothers and sister



I have a family. My family cares about me. I like my family.

Activity:

A. Spell each of these words and write it two times with two different colours.

Father	
Mother	
Bother	
Sister	

B. Draw your family in the box.

C. Complete the sentences. (Do the ones that apply to you.)

My father's name is
My mother's name is
My brother's name is
My sister's name is
My name is

UCIWAI SANGAM SCHOOL

Ministry of Education Registration No. 1078

LEARNING WORKSHEETS 3

YACAMU:

SUBJECT : VOSA VAKAVITI

KALASI:1

STRAND : <u>1 Wilivola</u>

SUB STRAND : <u>1.1 Wilivola kei na volavola</u>

<u>Wilika na Matua Vosa ka vola</u>

ca	СE	ce	CI	ci	СО	CO	CU	cu	
Cakau		Cegu		Cici		Coboi		Cula	

Vakamurimuria na mata ni vola ka VOLA ena vanua lala koto gori

1. C a			
2. C e			
3. C i			
4. C o			
5. Cu			