<u>SUBJ</u>	ECT	: English	n		Y	EAR 1	
Read the passage given below. Reading is a one week activity so that children become independent readers							
Moth the p After	ner an ie cru r dinn	ust. Then there are, we ate	a pie. We bake we put the fillir the pie for des	ng in the crust. sert.	Next, we bake	• •	e. First we made thirty minutes.
	i uics				<u> </u>		1 ,
Pie	r the		Baked questions after r	Crust	Din	ner	dessert
3.	Wh Hov	at kind of p v long did v Lear ing no	uns nmar Workshee	ıt.			
	Cire	de the no stairs	ouns (11 of th write	em!). flower	dress	run	
		milk	plant	clean	stone	tiger	
		fire	baby	rocket	hurt	finger	
	Co.	•	e sentences u	_			
	2.	We wa	tched the		take of	f.	
	3.	I like th	ne	Lisa is	wearing.		
	4.	She wa	alked up the		to her	bedroom.	
	5.	I drink		_ with my c	ookies.		
	6.	Mary ti	hrew the	i	into the lak	8 .	

www.ls5loaming.com

Online reading 8 math for K-5

SUBJECT: Mathematics YEAR 1

Strand	Numbers
Sub strand	Whole numbers
Content learning	To count and colour groups of whole numbers up to 20
outcome	

Revise your skip counting rhyme from last week.

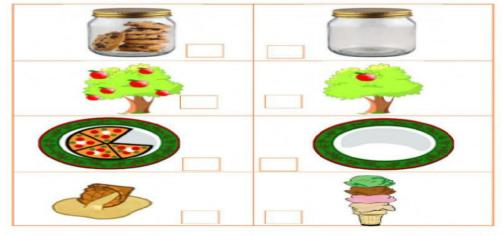


Activity 14: **ZERO** count the items and select the picture which contains zero (0)

Property of Zero

Count the items and select the picture which

contains zero (0).



BALIVEWORKSHEETS

SUBJECT: Elementary science

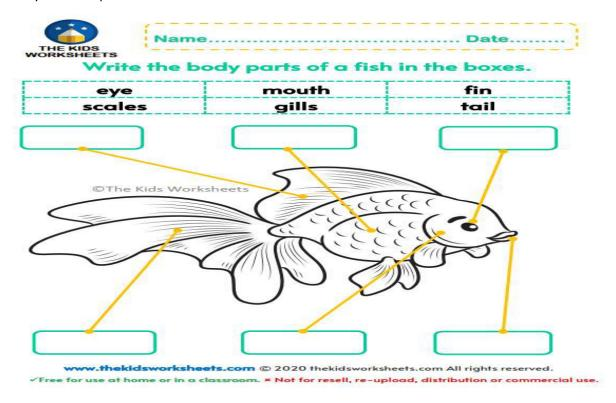
YEAR 1

Strand	Living things
Sub strand	Sources of food
Content learning	To identify different sources of food in their local environment
outcome	

FISHING:

- Fish lives in the water.
- Fish is a source of food.
- We can catch fish using a fishing net or a fishing line.

Activity label the parts of the fish



Choose the correct answer from the bracket.

- 1. A fish lives in the _____ (side / water).
- 2. A way to catch fish is by using a _____ (net/ bat).

SUBJECT: Healthy living

YEAR 1

Strand	Safety
Sub strand	Road safety
Content learning	To demonstrate and follow safety measures while using the road.
outcome	

Road Safety

Learn this song with your parents: (tune: London Bridge Is Falling)

1. At the kerb we stand and wait

Stand and wait

Stand and wait

At the kerb we stand and wait

To keep us safe

2. Before we cross we look and listen

We look and listen

We look and listen

Before we cross we look and listen, to keep us safe.

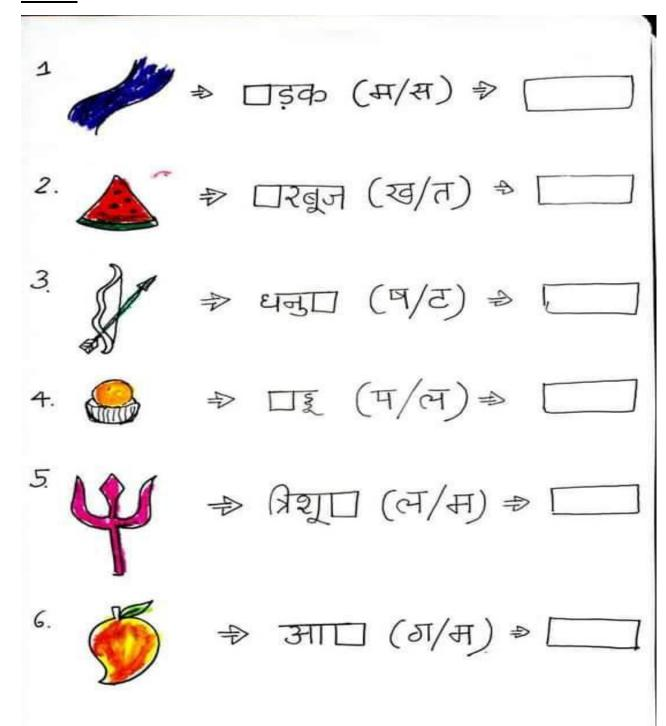
ACTIVITY

0
0

		8
		01-05-02-004-s
Jame:	Subject: <u>Year 1 Geograp</u>	hy
Date:	Unit: 2 Making your	area safer
	Road Safety	
1) What is this crossing	g called ?	
2) What does this mean	12 1	
3) What does this mean	12 🛕	
4) What is the name of	this object	
5) Fill in the missing wor	rd. When crossing the road you sh en.	nould stop,
6) Circle the correct wo (walk, run) across th	ord in the brackets. You should ne se road.	ver
7) Why is it dangerous	to cross the road between parked	cars?
8) Look at this picture cross the road?	Do you think this person co	ould help you

© Primary Leap Ltd. 2009

HINDI



SUBJECT: Social Studies

YEAR 2

Strand	Myself and others
Sub strand	My nationality
Content learning	To be able to live in peace and harmony in Fiji
outcome	

My beloved nation Fiji

Activity colour the map of Fiji Islands. Colour Vanua Levu green, and Viti Levu orange



Draw and colour the flag of Fiji