NAME:	_ SUBJECT: <u>MATHEMATICS</u> YEAR	≀: <u>5</u>
STRAND	NUMBER AND NUMERATION	
SUB-STRAND	FRACTIONS	
Content Learning	Multiply any proper fractions with same or	
Outcome:	different denominators.	

## MULTIPLYING FRACTIONS

- Multiply the numerators of each fraction by each other and multiply the denominators of each fraction by each other.

EXAMPLE:	$\frac{3}{4}$ X $\frac{1}{2}$	$\left\{\begin{array}{c} N \times N \\ D \times D \end{array}\right\}$
	$= \frac{3 \times 1}{4 \times 2}$	
	$= \frac{3}{8}$	

## ACTIVITY

Multiply these fractions:

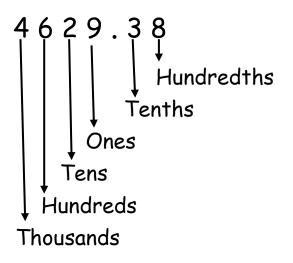
$\frac{\frac{1}{2}}{\frac{1}{3}} \times \frac{1}{3} = \begin{bmatrix} 2 \\ \frac{1}{5} \\ \frac{1}{5} \\ \frac{1}{5} \\ \frac{1}{5} \\ \frac{1}{5} \\ \frac{1}{5} \\ \frac{1}{2} \\ \frac{1}{2} \\ \frac{1}{6} \\ \frac{1}{6} \\ \frac{1}{9} \\ \frac{1}{9$	4.	1.
	<u>7</u> 8	$\frac{1}{2}$
	x	X
	$\frac{1}{8}$	$\frac{1}{3}$
	5.	2.
	$\frac{1}{2}$	2 5
	X	Х
	$\frac{4}{6}$	<u>4</u> 5
	6.	3.
$X = \frac{1}{2}$	<u>3</u> 9	$\frac{3}{4}$
2	X	Х
	$\frac{3}{9}$	$\frac{1}{2}$

## SUBJECT: MATHEMATICS

### YEAR: <u>5</u>

STRAND	NUMBER AND NUMERATION
SUB-STRAND	DECIMALS
Content Learning	State the place value of the digits.
Outcome:	

## DECIMAL PLACE VALUE



## ACTIVITY

State the place value of each underlined digit.

а.	28. <u>4</u> 5	b. 1 <u>7</u> .96
C.	36.6 <u>8</u>	d. 563.78
	 <u>2</u> 453.23	 f. <u>3</u> .56
	 3 <u>4</u> 15.87	h. 9 <u>3</u> 4.22
5		

### SUBJECT: MATHEMATICS

### **YEAR:** 5

STRAND NUMBER AND NUMERATION	
SUB-STRAND	DECIMALS
Content Learning	Order decimal numbers in ascending and
Outcome:	descending order.

## ASCENDING AND DESCENDING ORDER

- 1. Set up a table with the **decimal point in the same place** for each number.
- 2. Put in each number.
- 3. Fill in the empty squares with zeros.
- 4. Compare using **first column** on the left. If the digits are equal, move to the **next column** to the right until one number is bigger.

#### EXAMPLE:

Decimal numbers	Ones		Tenths	Hundredths
0.65	0	•	6 <sup>2</sup>	5
0.87	0	•	84	7
0.36	0	•	3 <sup>1</sup>	6
0.75	0	•	7 <sup>3</sup>	5
Ascending order : 0.36, 0.65, 0.75, 0.87				
Descending order: 0.87, 0.75, 0.65, 0.36				

ACTIVITY: Arrange these decimals in ascending and descending order.

1.	7.63, 8.36, 9.01, 35.65 Ascending:	2.	2.02, 3.02, 3.2, 1.98 Ascending:
	Descending:		Descending:
3.	0.35, 0.03, 0.56, 0.48 Ascending:	4.	1.12, 1.02, 1.22, 1.32 Ascending:
	Descending:		Descending:

SUBJECT: ENGLISHYEAR: 5STRANDWRITING & SHAPINGSUB-STRANDLanguage Learning Process & StrategiesContent Learning Outcome:Use appropriate words to complete the letter

## LETTER WRITING

Complete this letter to your friend using the words given below.

sandwiches	Dear	been	picnic	ferry
barking	suddenly	news	friend	imagine

4 St. John's Lane Georgetown Guyana 6th August 2019

(1)\_\_\_\_\_ Savitri,

Now that you are in Grenada things have (2) \_\_\_\_\_\_ quiet here. I miss the funny things we did.

But this might be exciting (3)\_\_\_\_\_\_ to you. We have a new puppy. We call him Sandy. He just appeared (4)\_\_\_\_\_\_ and followed us home one day.

Well, on Sunday we all went on a (5)\_\_\_\_\_\_. We took Sandy. We crossed the river on the boat. Soon dad found us a nice place under some trees to sit. We had (6)\_\_\_\_\_\_ and soft drinks. Then Martin and I went along some tracks pretending to be hunters. Sandy was our hound.

When it was time to come back we almost missed the (7)\_\_\_\_\_. But something worse happened. Just before we got to the other side, Sandy fell overboard. He disappeared into the water. I cried and cried.

We began to go home, walking along Park Street deep in sadness. Suddenly we heard a faint (8)\_\_\_\_\_\_ of a dog behind us. There, to our great joy, was Sandy, alive and well. You can (9)\_\_\_\_\_ how I behaved.

Write to me soon. Take care till then.

Your (10)\_\_\_\_\_ Jill

SUBJECT: ENGLISH

YEAR: <u>5</u>

STRAND READING & VIEWING	
SUB-STRAND	Language Features & Rules
Content Learning Discover & explain language features & rules of a	
Outcome:	range of printed and visual texts.

## A. <u>OPPOSITES</u>

Match each word in column I with its opposite in column II. Write the letter of your best choice in the space provided.

	COLUMN I	ANSWER		COLUMN II
1.	Dangerous		<b>A</b> .	Dislike
2.	Tore		Β.	Shouted
3.	Forget		С.	Threw
4.	Big		D.	Remembered
5.	Enjoyed		E.	Little
6.	Whispered		F.	Mended
7.	Rushed		G.	Safe
8.	Caught		Н.	Unfastened
9.	Large		I.	Moved slowly
10.	Tied		J.	Smaller

## B. PAST TENSE

Write the past tense of the words given below in the space provided.

- 1. Ask
- 2. Help \_\_\_\_\_
- 3. *C*ut
- 4. Buy
- 5. Land \_\_\_\_\_

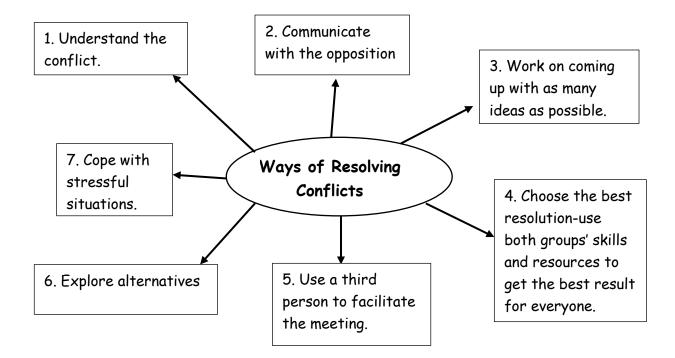
YFAR: 5

STRAND	BUILDING HEALTHY RELATIONSHIP
SUB-STRAND	Relationships
Content Learning	Advocate and demonstrate ways of resolving
Outcome:	conflicts

## **RESOLVING CONFLICTS**

SUBJECT: HEALTHY LIVING

- Conflicts are disagreements between two people.
- It can damage relationships and put us into trouble.



### ACTIVITY

1. Why do people have conflicts?

2. State 2 ways we can avoid having conflicts with our friends.

3. Who is the best person to seek help from when you have conflicts

a. at school - \_\_\_\_\_

c. in town - \_\_\_\_\_

b. at home -\_\_\_\_

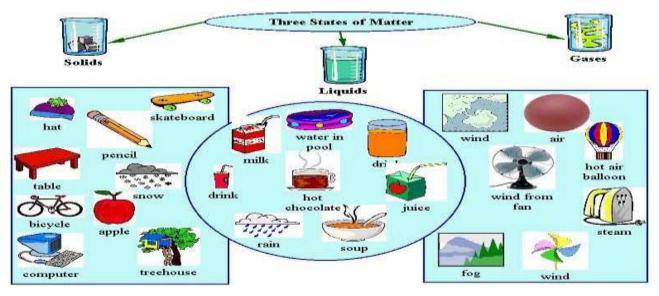
#### SUBJECT: ELEMENTARY SCIENCE

YEAR: <u>5</u>

STRAND	MATTER
SUB-STRAND	Investigating Matter
Content Learning	Explore common materials using their properties and
Outcome:	classify them as solids, liquids and gases.

#### THE THREE STATES OF MATTER

- Matter is everything around you.
- Desks, books, trees, water and even air is matter.
- Matter includes living things like plants and animals and non-living things such as tables and rocks.
- It comes in different states known as solid, liquid and gas.



### ACTIVITY

Classify each object in the list below under each correct heading in the table.

Water, Stone, Table, Juice, Smoke, Coconut oil, Steam, Biscuit, Ice, Oxygen

	SOLID	LIQUID	GAS
1.			
2.			
3.			
4.			
5.			
6.			
7.			

|--|

STRAND	TIME, CONTINUITY AND CHANGE
SUB-STRAND	Understanding The Past
Content Learning	Compare and contrast I-taukei ways of life before and
Outcome:	after the arrival of early Europeans

#### THE EARLY LIFE OF I-TAUKEI AND EUROPEANS IN FIJI

-When the Europeans arrived, the natives did not know about buying and selling of goods.

- They only used their traditional ways of exchanging goods which is the barter system.

- The money system was introduced when the Europeans settled in Fiji to start their businesses.

-After cannibalism had stopped, some Europeans married native women which made the relationship between natives and Europeans stronger.

-These Europeans established mission schools for the native children to attend to and a lot of changes started to develop after ceding Fiji to Great Britain by Cakobau, the Tui Viti at that time.

#### ACTIVITY

1. State 2 advantages of the arrival of Europeans in the early days.

2. State 2 disadvantages of the arrival of Europeans in the early days.

3. Define the term 'barter system'.

4. Name and draw some of the goods that were used during the barter system.

YEAR: 5

SUBJECT: HINDI

YEAR: 5

STRAND	लिखना एवं निर्माण करना	
SUB-STRAND	भाषा की विशेषताएँ एवं नियम	
Content Learning Outcome:	लेख के उद्देश्य व दर्शक को पहचानना व प्रयोग करना	

निबन्ध लेखन

दिए गए विषय पर लगभग १००-१२०शब्दों का निबन्ध लिखिए ।

नीचे दिए गए वाक्यों से शुरू करते हुए कहानी को पूरा कीजिए । अपने निबन्ध का शीर्षक भी लिखिए ।

आज मौसम खिला-खिला था । मैं सोच रहा था कि क्यों न आज कहीं ......

विषय: \_\_\_\_\_

SUBJECT: <u>HINDI</u>	YEAR: <u>5</u>
STRAND	लिखना एवं निर्माण करना
SUB-STRAND	भाषा अधिगम प्रक्रियाएँ और युक्तिय
Content Learning Outcome:	शुद्ध लिखने के लिए वर्तनी के नीतियों का प्रयोग करना

### अभ्यास

क. नीचे दी गई तालिका को भरो :

सच बोलने वाला	सच्चा
यात्रा करने वाला	
झूठ बोलने वाला	
मजाक करने वाला	
लूटने वाला	
भीख मांगने वाला	

# ख. इन वाक्यों को सुधार कर लिखो :

१. मेरी पास एक भाई है ।

-----

- २. मेरे को प्यास लगी है ?
- ------
- ३. तुम क्या करता है ?
- 8. मेरा पुस्तक खो गया है ।
- ५. यह पत्र कल शाम को आई ।

### 1098 SABETO SANGAM SCHOOL

### NA VOSA VAKA-VITI

#### 2021

Yacamu: \_\_\_\_\_

Kalasi: Lima

#### I. <u>NA VOLA I VOLA</u>

Vola e dua nai vola vei qasenivuli ka tukuna vua ni ko na sega ni rawa ni gole yani ki vuli ni kua.

Sabeto Sangam School

Kato ni meli 9224

Nadi Airport

30 ni Jiune 2021

### I saka

Au via vakarai taka ga yani niuna sega	ni gole yani ki
ni kua. E vuce tu na	ena kauti au ki
ko tinaqu. Au na qai	yani ki vuli niu sa
vinaka.	

Nomuni gonevuli

Vosa – (yavaqu, bula valenibula, vuli, gole)

### II. VAKACURUMA NA VOSA ENA VANUA E LALA KOTO

- 1. E dau duguci na yalewa eva \_\_\_\_\_\_.
- 2. E dau vakayagatali na \_\_\_\_\_\_ ena tevutevu.
- 3. E tau na uca bi mei \_\_\_\_\_\_ ni duruka.
- 4. Na \_\_\_\_\_\_ e gacagaca ni vale voka-viti.
- 5. E dauvakayagataki na \_\_\_\_\_ me taki kina na waitui.

## (kitu, vakabona, duru, tabua, ibe)

## III. <u>VAKAYAGATAKA NA MATANIVOLA LEVU KEI NAI VAKALAKILAKILA E</u> <u>GANITA</u>

- 1. Ko sa lako tu kivei
- 2. E a surety au ko seru
- 3. Na yacaqu ko ratu
- 4. Au na qai lako yani ni mataka a kaya k ova
- 5. ena gauna cava ena soko kina a taro mai ko tui
- 6. ko qasenivuli e cudruvi au a koya mai ko peni