2034 NANUKU SANGAM SCHOOL LESSON NOTES WORKSHEET 6- 2021

Subject: English Week : 6 Year/Level: 3

Name:

Strand	Listening and Speaking
Sub-Strand	Language Features and Rules-Conjunctions
Content Learning	Construct compound sentences using a greater variety of sentence beginners and linking devices
Outcome (CLO)	to express spoken ideas.

Conjunctions


Conjunctions are words that join other words or parts of a sentence.

Example: and, or, but, although, because, unless, while

Activity A: Fill in the blanks using (and, although, but, since, because or unless).

- 1. This is the first time it has rained *since* we moved here.
- 2. Mere was absent because she was sick.
- 3. Those boys are naughty but very helpful.
- 4. We will not have sports unless it stops raining.
- 5. Yash and Vivhaan are good friends.
- 6. Aarav came to school *although* he was sick.
- 7. Either Virash or Naval will win the race.

Activity B: Join the sentence using the correct conjunctions in the box below.



- 1. I had a box of CD's. I can't find them.

 I had a box of CD's but I can't find them.
- 2. We had to get dressed. We eat. We had to get dressed before we eat.
- 3. We will leave. Everyone is ready. We will leave one everyone is ready.

2034 NANUKU SANGAM SCHOOL LESSON NOTES WORKSHEET 6 -2021

Subject: Mathematics

Year/Level: 3

Name: _____

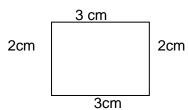
Week: 6

Strand	Measurement	
Sub-Strand	Length / Area	
Content Learning	tent Learning Demonstrate and use appropriate standard units of measure to estimate and calculate length,	
Outcome (CLO)	distances and perimeter of a given object.	

Perimeter

- Perimeter is the total distance around a shape or object.

Example:



Perimeter = 3cm + 2cm + 3cm + 2cm = 10cm

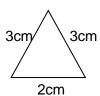
The Perimeter of this square is 10cm.

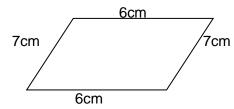
Activity: Find the perimeter.

1.

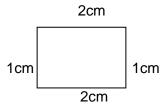


2.





4.



2034 NANUKU SANGAM SCHOOL LESSON NOTES WORKSHEET 6- 2021

Subject: Veika Vaka-viti Year: 3 Name: _____

STRAND	Volavola kei na Bulibuli
Sub- Strand	Lawa ni vosa
Content Learning	Vakayagataki na vakadidigo kei na lawa ni vosa dodonu ena
outcome	buli iyatuvosa.

Cakacaka Lavaki

Vola sobu e lima se sivia na vosa mo vakaotia kina na i tekivu ni yatuvosa e soli tiko.

- 1. E dodonu me keitou vakarorogo vei rau na neitou tubutubu.
- 2. Au dau taleitaka na lako kei tamaqu ki na i teitei.
- 3. E i tovo vinaka na vakarokoroko vei ira na qase vei keda.
- 4. E sega ni vinaka na gone dau talaidredre vakawasoma.
- 5. Na kequ kakana taleitaki na ika vakalolo kei na dalo.
- 6. Dau lomani ira na gone ka sega tu na tamadra se tinadra.
- 7. E sega ni vinaka mo voroka na lawa ni koronivuli.
- b. Tuvana vakadodonu na vei vosa oqo me dua na iyatuvosa vakaibalebale.
- 1. talairawawa/ vei rau/ Mo dau/ na nomu/ i tubutubu . Mo dau talairawarawa vei rau na nomu i tubutubu
- 2. Pita/ vinaka/ gone/ ko / E E gone vinaka ko Pita.

Subject: Healthy Living Year: 3 Name: _____

Strand	Safety	
Sub Strand	Personal Safety	
Content Learning Outcome	Gather information about the safety rules to	
	be followed.	

Lesson Notes:

Safety while going to School

- 1. Go straight home after school and come straight to school from home.
- 2. Don't talk to strangers.
- 3. Do not play or loiter on the way.
- 4. Use the safest route and be alert to dangers.
- 5. While crossing a bridge, use the footpath if there is one.
- 6. While crossing a creek, cross at the shallowest and safest point.
- 7. Stay away from stray dogs and all other animals. Do not throw stones at them.

Questions

Fill in the blank spaces using the words provided.

animals	school	talk	alert	footpath

- 1. Don't talk to strangers.
- 2. Go straight to school from home.
- 3. While crossing a bridge, use the footpath if there is one.
- 4. Don't throw stones at any animals.
- 5. Be alert to dangers.

SANGAM EDUCATION BOARD – ONLINE RESOURCES

▲ Subject: Hindi Year: 3 Name: _____

STRAND	लिख एवं निर्माण करना
SUB-STRAND	भाषा की विशेषताएँ एवं नियम
CONTENT	उचित विराम तथा वर्तनी व व्याकरण के नियमों को सरल विषयों में व्यक्त करना
LEARNING	
OUTCOME	

एक वचन और बहुवचन

अभ्यास

क इन वा क्यों को बहुवचन में लिखो।	ख इन शब्दों को एक बचन में लिखो।
1. लड़की नाच रही है । लड़कियाँ नाच रही है ।	1. घोसले- <mark>घोसला</mark>
2. कुत्ता भौक रहा है। कुत्ते भौक रहे है।	2. बच्चे- बच्चा
3. किसान हल चला रहा है।	3. तारे- <mark>तारा</mark>
किसान हल चल रहें हैं ।	4. मिक्खयाँ- <mark>मक्खी</mark>
4. झण्डा लहरा रहा है । झण्डे लडरा रहे हैं' ।	5. बिल्लियाँ- <mark>बिल्ली</mark>
5. तोता बोल रहा है। तोते बोल रहे हैं।	6. घरें- <mark>घर</mark>
	7. कपड़े- <mark>कपड़ा</mark>
6. बगीचा सुन्दर हैं। बगीचे सुन्दर हैं।	8. बन्दरें- बन्दर
7. मैं पैसा गि न रहा हूँ। हम पैसे गिन रहें हैं।	9. нछिलयाँ- <mark>मछली</mark>
	10. रास्ते - रास्ता

Subject: Social Studies Year: 3 Name: _____

STRAND	Social organizations and process
SUB-STARND	Personal, social groups and process
CONTENT	Gather information about themselves, their families, religion and express the
LEARNING	importance of their roles and responsibilities in their families
OUTCOME	

FAMILY ROLES

What is your role in the family?

Everyone in the family has a role to play.

A role is the duty or job that one has to do.

For example,

Mother cooks the food.

Children set the table.

We must try to carry out our roles well

QUESTION 1

List down the family roles for each of the following members:

- 1) Father works in the farm.
- 2) Mother cooks food.
- 3) Myself sweep the house
- 4) Brother collects firewood.
- 5) Sister does the washing.

Subject: Elementary Science Year: 3 Name: _____

Strand	Matter
Sub Strand	Natural and Man-Made materials
Content	Children should be able to understand that we are surrounded by
Learning	different objects classified as natural and man – made
Outcome	

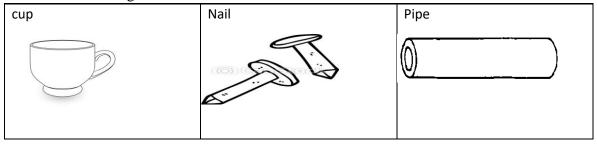
Lesson Notes

Today students are surrounded by a wide variety of materials that are often classified as natural and man-made materials.

- Natural materials come from our natural environment (plants, animals, land, sea). Example trees, leaf, bones, feathers, wood, soil.
- Man-made (synthetic) materials are made in the factory. They are processed materials. Example glass, pipe, bottle, nail, tin, kitchen utensils, plastics.

Activity Draw, name and colour

3 man – made things



3 natural things

