1040 TAGITAGI SANGAM SCHOOL ENGLISH YEAR 4

Comprehension

gr	Name:_	
	Grumpy Gre	e de Pe
Greg could n	ot stop crying. He	(æ)
He was still grun	I gave him grapes. mpy. I gave him a vas still grumpy. I le	t him to play in
the grass. He we	as still grumpy. Fina	lly, grandma
picked him up. (Greg grinned! He wo	
anymore.		© © ©
1 How do you!	know Greg is grump	y?
2 What did the	e author do to cheei	r Greg up?
3 What does "	grinned" mean?	

Topic: Prepositions

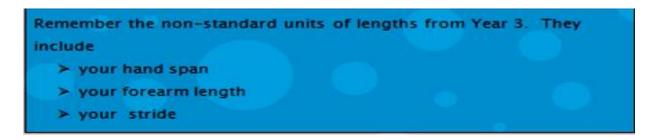
Write only one word in each blank space to complete the passage.

	What Sam Does	Every Morning	7	
morning bef	Fore Sam	ready for school	ol, he	_ to do five
He has to	his bed. He ha	issw	eep the house	has to
iron his clothes, pick	_ all the rubbish arou	ndho	use and	the goat.
_				_

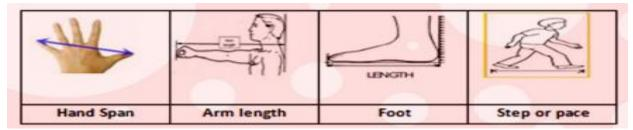
tidy, his, to, things, tie, gets, up, Every, He, has

1040 TAGITAGI SANGAM SCHOOL WEEK 9 MATHS YEAR 4

Strand: Measurement
Sub- strand: Length /Area



These non- standard units are used to measure length and widths of shapes. Some of the examples of non-standard units are:



For example if you want to know the length of your hand you can use your hand span to measure. Arm length can be used to measure the height of the door. Foot, step, or pace can be used to measure the length of your classroom.

Activity

Now you have to estimate or guess each of these lengths. After guessing then you use one string to measure the length and then place it on your ruler to know the actual length.

Unit	Distance to measure	Estimate / guess the length	Check (measure the actual length)
Hand span	Length of the coffee table		
Arm length	Height of the window		
Step or pace	Length of your bedroom		

1040 TAGITAGI SANGAM SCHOOL HEALTHY LIVIVNG YEAR 4

Topic: Personal Safety Sub-topic: Road safety

ROAD RULES

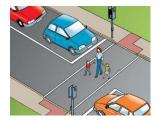
- 1. Walk on the right-hand side of the road so you can see oncoming traffic.
- 2. When using any type of crossing you should:
- a) Always check that the traffic has stopped before you start to cross.
- b) Always cross at the zebra or pedestrian crossings and do not jaywalk
- c) Be prepared to walk in single file, especially on narrow roads or in poor light
- 3. When taking children out, keep between them and the traffic and hold their hands firmly.
- 4. Stop just before you get to the kerb, where you can see if anything is coming. Do not get too close to the traffic. If there's no footway or footpath keep back from the edge of the road but make sure you can still see approaching traffic.

Activity – Choose the correct answer given below to fill in the blanks.











Zebra crossing,

Looking left and right before crossing,

Walk on the right hand side of the road,

Traffic light crossing,

Hold hands of adults while walking on the road.

1040 TAGITAGI SANGAM SCHOOL WEEK 9 SOCIAL STUDIES YEAR 4

Topic: Recreational facilities

The beach front



Activity

1.	Why a beachfront is a special place?		
2.	What activities can take place at the beach? List any 2. a		
	b		
3.	List two ways of keeping beaches free from pollution.		
	ab		