Subject:	<u>English</u>	Year: 7	Name:
Sub-Stra	mine & explain relationships v	eatures and rules socio cultural & o	ther values, attitudes and beliefs , audience, purpose and
LESSON	NOTES:		
	ting Compound UNLESS	d Sentences Using	"Unless"
	neans the same s used instead o		onal sentences of all types.
Example	s:		

1. If you're not properly trained, diving in the sea is dangerous.

Another way of saying this is:

Unless you're properly trained, diving in the sea is dangerous.

2. If he doesn't work hard, he can't pass his exam.

Another way of saying this is:

Unless he works hard, he can't pass his exam.

3. You won't catch the bus if you don't leave immediately.

Another way of saying this is:

You won't catch the bus unless you leave immediately.

Rewrite the following sentences using "unless"
1. If you don't help me, I wouldn't be able to finish this work today.
2. If it doesn't rain, I'll see you this evening.
3. She won't be able to come if her mother doesn't give her permission.
4. Our boys won't win any match if they don't train harder.
5. If the wind doesn't drop, we won't sail to Kadavu today.
6. If you don't hurry, we won't get home before dark.
7. He won't be able to carry that sack if you don't help him.
8. The doctor says he won't get better if he doesn't stop smoking.
9. If you don't take your medicine, you won't get better.
10. Your baby won't be healthy if you don't feed her properly.

Subject: <u>Mathematics</u> Year: 7 Name: _____

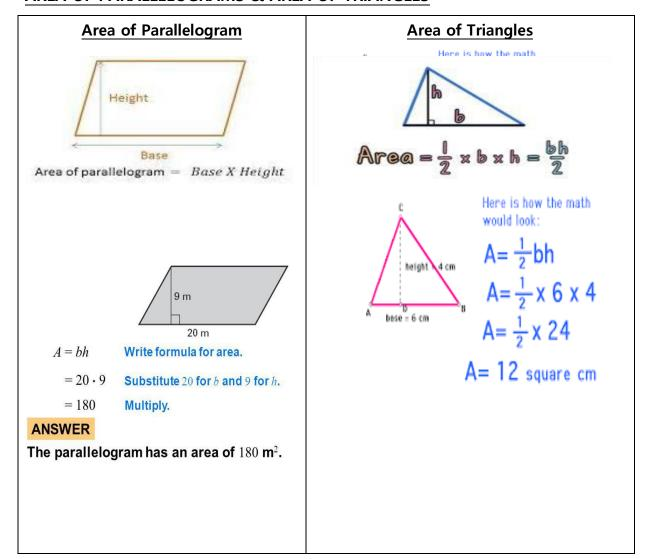
STRAND – Measurement

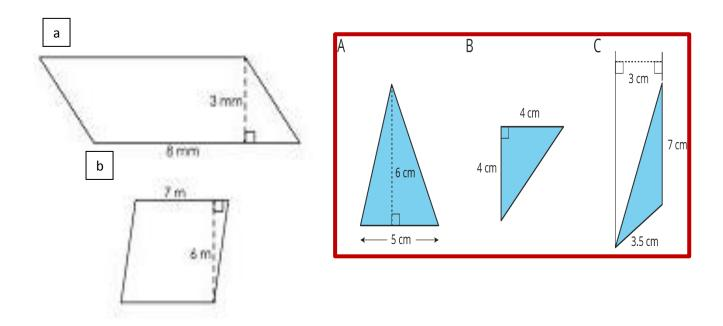
SUB – STRAND: Calculating Perimeter and Area **CLO:** Calculate area by using the correct formula.

Derive formula for area of rectangle from tabulated information and makes nets for rectangular solid

LESSON NOTES:

AREA OF PARALLELOGRAMS & AREA OF TRIANGLES





Working & Answer	Working & Answer
a.	a.
	b.
b	c.

	WORKSHEET		
Subject: Healthy Living	Year: 7	Name:	
STRAND: Building Healthy Re SUB-STRAND: Resilience & Pr CLO: Explore and state strate	oactive Behav		
LESSON NOTES: How can the parents assist in the worksheet]	prevention of su	uicide? [Notes continued from previo	<u>ous</u>
- Do not lecture your child. Just list seriousness of their situation.	ten and offer sup	pport in a way that they acknowledge	the:
- Investigate the tunnel vision			
	_	ts in children can be solved rather simny way out of their problems. Assist t	
- Motivate your child and make the your trust in taking their life.	em feel very imp	portant. Let them promise not to betr	ay
Pana			

<u>Rape</u>

- **Rape** is a type of sexual assault usually perpetrated against a person without that person's consent. This act may be carried out by physical force.
- The term rape is sometimes used interchangeably with the term **sexual assault**.

Effects of Rape

- Victims of rape can be severely traumatized by the assault.
- Victims may have difficulty functioning as well as they had been used to prior to the assault.
- Disruption of concentration, sleeping patterns and eating habits.
- Pregnancy and disease transmission.

ACTIVITY:
1. How can joining a support group help one to get away from thinking about suicide?
2. Why should parents follow up and continue to supervise children who had suicidal thoughts or had attempted suicide?

4. List four effects of rape? 1
1
2
3
4
5. What will you do if negative thoughts of committing suicide start to trouble you?
6. How can you assist a rape or sexually assaulted victim?

Subject: Hindi Year: 7 Name: _____

STRAND:	Strand 3 – Writing and Shaping
SUB STRAND:	HN 6.3.1 Language Features & Rules
CONTENT LEARNING OUTCOME:	HN 6.3.2.1. Use appropriate conventions of short formal writing.

बोधन - Comprehension

इस अंश को ध्यान से पढिए

पंकज पदने में बहुत होशियार था। इस लिए उसके अध्यापक उससे खुश रहते थे। परन्तु इस बार परीक्षा मेंबह असफल हुआ। इस पर अध्यापक को बहुत अश्चर्य हुआ। उन्होंने पंकज से पूछा, "तुम असफल कैसे हो गए ? तुम तो पदने में होशियार थे ?"

इस पर पंकज ने दुखी होकर कहा, "कई दिनों से पिताजी बीमार थे। वे एक महीने तक अस्पता ल में भर्ती थे। इसीलिए मैं लगभग बीस दिनों तक पाठशाला नहीं आया। घर पर पढ़ने का भी सम य नहीं मिला।" पंकज की बात सुनकर अध्यापक जी चुप हो गए।

कुछ दिन बाद अध्यापकजी लड़कों की फीस जमा कर रहे थे। फीस जमा करने के बाद वे लड़कों के नाम के पास लिख देते थे। लेकिन पैसा गिनने पर एक फीस का पैसा कम था। गुरूजी सभी लड़कों का नाम पढ़ने लगे जिन्होंने फीस जमा की थी। पंकज अपना नाम सुनते ही खड़ा होकर कहा, "गुरूजी!मैंने फीस जमा नहीं की है।"

अध्यापक ने बच्चों से कहा, "देखों, पंकज ने आज सच बोलकर मेरी परेशानी दूर कर दी। आज पंकज नहीं बताता तो मुझे मालूम भी नहीं होता।"

अध्यापक जी पंकज की ईमानदारी से बहुत खुश हुए । उन्होंने पंकज से कहा, "तुम अब फीस नहीं जमा करना। तुम्हारी फीस तो जमा हो गई।" पर पंकज ने कहा, »नहीं गुरूजी ! मैं दो-तीन दिन में अपनी फीस जमा कर दूँगा।" इस पर अध्यापक ने कहा, "मैं तुम्हारी ईमानदारी से बहुत खुश हूँ। इस लिए कह रहा हूँ कि अब फीस जमा नहीं करना।"

शाम को घर पहुँचने पर पंकज ने पिताजी को पूरी बातें बताईं । पिताजी ने कहा, "तुमने सत्य कह कर सही काम किया। जीवन में सच्चाई और ईमानदारी मानव की सफल जीवन के लिए बहुमूल्य हैं।" पंकज के अध्यापक भी उसी शाम उनके पिताजी से मिलने आए ।

पंकज अपनी पदाई में अब और मेहनत करता है। वार्षिक परीक्षा में वह प्रथम आया । उनके गुरूजी ने कहा "यह तुम्हारी ईमानदारी का पुरस्कार है।"

प्रश्न

क प्रत्येक सवाल के चार जवाब दिए गए हैं । सही जवाब को चुनकर उसके बगल वाले अक्षर में गोलाकार निशान बनाइए ।

अध्यापक पंकज से क्यो खुश रहते थे ?
 क. वह दौड़ने में तेज था

ग. वह पढ़ने में होशियार था

ख. वह बहुत धनी था

घ. वह ताकृतवर था

2. पंकज के पिताजी की हालत कैसी थी ?

क. वेस्वस्थ थे

वे बुद्ध थे

ख. वे अमीर थे

घ. वे बीमार थे

3. पाठ में आप "आइचर्य" शब्द का अर्थ है

क. घबड़ा जाना

ग. निराश होना

ख. खुश होना

घ. नाराज़ होना

पंकज कितने दिनों तक पाठशाला नहीं गया था ?

क. पूरे तीस दिनों तक

ग. दस दिनों तक

ख. लगभग बीस दिनों तक

घ. एक महीने तक

पंकज ने क्यों घर पर रूकना चाहा?

क. पिताजी को सिर्फ खुश करने के लिए

ख. घर पर खेलने के लिए

 विधार्थी गुरूजी के पास क्यों पै क. पिकनिक के लिए ग. फीस के लिए 	सा जमा कर रहे है	ों ? ख. पुस्तक घ. यात्रा के	
7. क्या पंकज ने फीस जमा की १ क. जी नहीं ख.		ग. नहीं मालूम	घ. शायद
8. पाठ में आए परेशानी शब्द का क. खुशी ख.	_	ग. हँसी	घ. प्रसन्नता
नीचे दिए गए सवालों का जवाब ए 9. पंकज को फीस क्यों नहीं जम		Ţ	
10. सच्चाई और ईमानदारी के वि	षय में क्या बताय	ा गया है ? 	

Subject: Social Science Year: 7 Name: _____

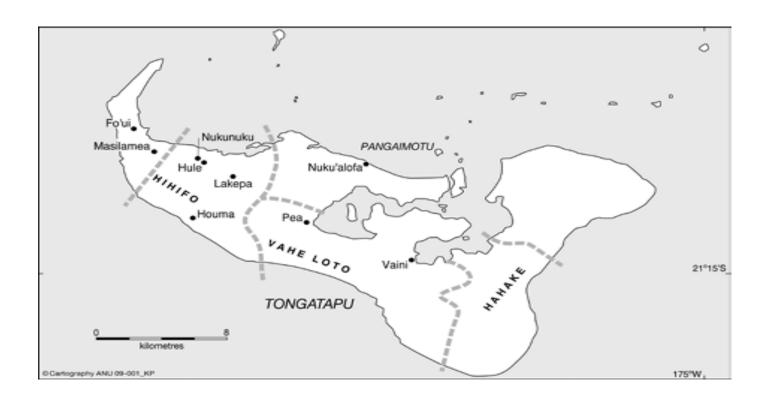
Strand: TIME, CONTINUITY & CHANGE **Sub-Strand:** Understanding the Past

CLO: Investigate "colonization" in the Pacific, and its effects on the different countries

in the Pacific

<u>LESSON NOTES:</u> Tonga

- 1. Tonga was also known as the Tongan Empire through huge trading.
- 2. The Europeans arrived in the 17th century.
- 3. The first settlers in Tonga sailed from the Santa Cruz Islands, as part of the original Austronesian-speakers' (Lapita) migration which originated out of S.E. Asia some 6000 years before present.
- 4. Archaeological dating places Tonga as the oldest known site in Polynesia for the distinctive Lapita ceramic ware, at 2800–2750 years before present.



1. What is the capital of Tonga?
2. What name is always given to Tonga?
3. Why is Tonga so special from other Pacific Island Countries?
4. When did the early Europeans arrive?
5. Where did the first settlers sail from?
6. Who are archaeologists?
7. What is Lapita?
8. How many years ago did the first settlers originate before the present time?

Subject: Veika Vaka-viti Year: 7 Name:

STRAND	Na ivakarau vakavanua
Sub- Strand	Meke/ Serevasi/Qito vakaviti
Content Learning	Me vulici, lagati ka matanataki na meke vakaviti/ serevasi kei na qito
outcome	vakaviti

Na Sevu

Ena i vakatekivu a buli na vuravura Cokonaka na Kalou,Iteni, vei **rau na vuda** Kau kece mo drau kania Duabulu wale me kua

þ.

Na gata sa vosa vaqaseqase yani Kana na yalewa, tagane qai mani temaki Kaci na Kalou rau sa kida ka luvaiwale Tau na i totogi ka tara na vuvale Kunekune rarawa ko Adi ka buno o tagane

Keni kei Eveli rau sa vura Me sevutaki na ulumatua Sa vuvu e dua vei rua Matai ni laba ena noda vuravura

Solia vei Sisa na ka sa nei Sisa Vua na Kalou na ka e nona O ira na tubuda era au qisia Na sevu vei ira na turaga, vua talega na Tamada

Sauma na vei taro oqo:

1.	E vakaibalebaletaki vei cei " rau na vuda "?
2.	i. Na cava na i totogi vei yalewa ?
	ii. Na cava na i totogi vei tagane ?
3.	E rau veicavani o Keni kei Eveli ?
4.	Vola e dua na i vakasala e cauraki tiko ena serekali.

Subject: Basic Science Year: 7 Name:

STRAND: Energy

SUB-STRAND: Energy Source & Transfer

CLO: Find the uses of different forms of energy and become aware that it is renewable

or non-renewable.

LESSON NOTES: ENERGY TRANSFORMATION, USE AND CONSERVATION

There are many types of energy which came from different sources. These energies are used in one way or another.

- The appliances use these sources of energy,
- We should use measures to conserve energy at school and at home.
- The various forms of energy include electrical, chemical, light (radiant), heat (thermal), mechanical and nuclear energy.

Form of energy	Description	Diagram/Example
Chemical Energy	is energy caused by chemical reactions. A good example of chemical energy is food when eaten, fuel for cars, etc.	Food Fuel
Electrical Energy	is when motion, light or heat is produced by an electrical current like the electric coils on your stove.	Battery Gas electricity
Heat(thermal) Energy	Thermal energy is what we call energy that comes from heat. For example, a cup of hot tea, hot iron, etc.	fron hot cup of tea roasting
Solar Energy	Solar energy is energy from the sun that is collected and used to produce other forms of energy like electricity or heat	solar water heater[hot water]

Energy is all around us and it ex	xists in different forms. T	he energy which comes fror	n the
sun is known as	_energy and is useful to	men, plants and animals in	many
ways. Energy is also generated	from water and	This makes our work easie	er and
quicker. Man has invented diffe	rent types of machines tl	nat use either	or
energy to suit	his needs.		

NO.	STATEMENTS	TRUE /
		FALSE
1.	The Sun is the main source of all energy.	
2.	Hydropower is the energy produced by the force of wind which turns	
	the windmills.	
3.	Heat energy is also known as thermal energy.	
4.	Food and Fuel are sources of chemical energy and are highly important	
	in our lives.	
5.	Energy conservation is a waste of time, money and effort as all forms of	
	energy can be renewed.	