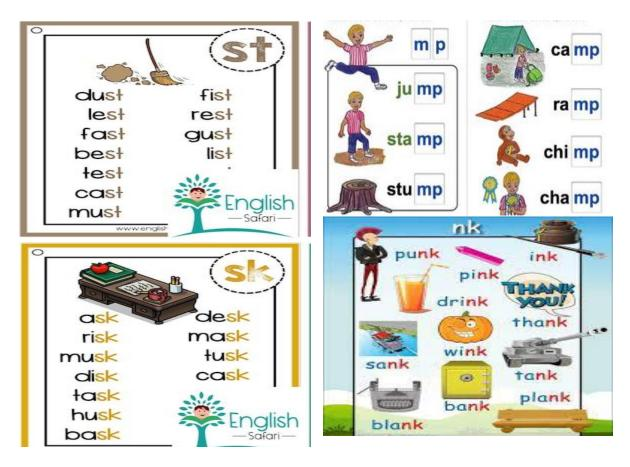
Subject: Language, Literacy and Communication (English) Year: 2 Name: ____

Strand	Listening and communicating			
Sub Strand Listening, speaking and communicating				
Content Learning Outcome	 Read the words with different blends. Understand the given activities and write the words with blends. 			
Phonics				

Sh st nk mp

Read and learn the words.

Т	ank	rush	wish	drank	last	brush	first
Lamp	bank	hump	hon	k	fresh	lost	first
Bes	s†	drink	limp	splash	dump	fist	



<u>Activity 1</u>

Read and fill the words in each box correctly.

sh	st	nk	mp	sk
fresh	Best	Tank	Stamp	Ask
Wish	Fist	Bank	Lamp	Risk
Brush	Lost	Drank	Hump	Task
Rush	Last	Drink	Jump	Desk
Splash	fast	thank	dump	husk

SANGAM EDUCATION BOARD - ONLINE RESOURCES

Subject: Learning to Know (Maths) Year: 2 Name: _____

Strand	Numbers
Sub Strand	Skip Counting
Content Learning Outcome	To be able to identify the numbers in 2's and 5's correctly.

<u>Lesson Notes</u>

	Skip counting by twos									
1	2	3	4	5	6	7	8	9	10	
11	12	13	14	15	16	17	18	19	20	
21	22	23	24	25	26	27	28	29	30	
31	32	33	34	35	36	37	38	39	40	
41	42	43	44	45	46	47	48	49	50	
51	52	53	54	55	56	57	58	59	60	
61	62	63	64	65	66	67	68	69	70	
71	72	73	74	75	76	77	78	79	80	
81	82	83	84	85	86	87	88	89	90	
91	92	93	94	95	96	97	98	99	100	

Skip Counting by 5s										
1	2	3	4	5	6	7	8	9	10	
11	12	13	14	15	16	17	18	19	20	
21	22	23	24	25	26	27	28	29	30	
31	32	33	34	35	36	37	38	39	40	
41	42	43	44	45	46	47	48	49	50	
51	52	53	54	55	56	57	58	59	60	
61	62	63	64	65	66	67	68	69	70	
71	72	73	74	75	76	77	78	79	80	
81	82	83	84	85	86	87	88	89	90	
91	92	93	94	95	96	97	98	99	100	

<u>Activity 1</u>

Circle the numbers in 2's and cross the numbers in 5's.

1	2	3	4	>5	6	7	8	9	10
11	12	13	14	15	16	17	18	19	20
21	22	23	24	25	26	27	28	29	30
31	32	33	34	35	36	37	38	39	40
41	42	43	44	45	46	47	48	49	50
51	52	53	54	55	56	57	58	59	60
61	62	63	64	65	66	67	68	69	70
71	72	73	74	75	76	77	78	79	80
81	82	83	84	85	86	87	88	89	90
91	92	93	94	95	96	97	98	99	100

SANGAM EDUCATION BOARD – ONLINE RESOURCES

2034 NANUKU SANGAM SCHOOL NEW TERM RE-ALIGNED WORKSHEET 2

Subject: Veika Vakarorogo kei na Cavuti ni vosaYear: 2Name: ______STRANDVakarorogo kei na Cavuti ni vosaSub- StrandNa Veivanua e vakayagataki kina na vosaContent Learning
outcomeVakadikeva na I tukutuku e rogoci me saumi kina na taro kei na kena
vakadewataki ena veigaunisala duidui ni vakau itukutuku.

<u>VOSA VOVOU</u>

Vulica na veivosa vovou oqo.

1. bebe 2. veico. 3. Raica. 4. dau. 5. vodre. 6. ono 7. vuka. 8. veitabanikau. 9. yavana

<u>Cakacaka Lavaki</u>

1. Vola e so na vosa me vakaotia na yatuvosa e ra me baleta na waqa..

a. E dau vuka na <u>bebe</u>

b. E dau vuka e <u>na vei loga ni senikau</u>.

c. E dau vuka tale ga na maina/ belo/ ga

d. E dau vuka e macawa.

2. Wirina na vosa veibasai..

- a.) <u>vuka</u> ro / cici
- b.) <u>levu</u>- lako / lailai
- c.) <u>vucesa</u>- makutu / doce
- d.) <u>rairai ca-</u> rairai vinaka / matau

3. Wirina na vosa ka duidui vei iratou.

- a.) vodre bebe toa lago
- b.) soqe lairo mana qari
- c) lako dabe kiso cici
- d.) koli vuaka belo ose

Sangam Education Board- Online Resources

Subject: Livin	g and Leo	arning Togeth	er '	Year: 2	Name:	
Strand		Myself and othe	rs			
Sub Strand	Relationships					
Content Learnir	ig Outcome	Identify relation	nships with o [.]	ther childre	n and adults.	
New Words						
Grandfather	Grandmoth	ner Uncle	Aunty	Cousins	Friends	Brother

Lesson Notes


- Grandfather and grandmother are the father and mother of your parents. •
- Uncle are your father's or mother's brother.
- Aunty is your mother's or father's sister.
- Cousins are the children of your aunty and uncle.

Relationships

				Store Star
Grandmother	Grandfather	Aunty	Cousins	Sister
A A A A A A A A A A A A A A A A A A A			A CONTRACTOR	
Uncle	Friends	Brother	Mother	Father

Activity 1

Match the words with its correct spellings.



SANGAM EDUCATION BOARD - ONLINE RESOURCES

Subject: Physical Development, Health and Well Being Year: 2 Name: _____

Strand	Healthy Living
Sub Strand	Perceptual motor development
Content Learning Outcome	To be able understand who is a friend and things we do with a friend.
New Words	

New Words

Teasing	read	hug	cry	help	bullying
---------	------	-----	-----	------	----------

Lesson Notes

- A friend is a person whom we like to stay with and who always helps us.
- Friends listen to our problems.

Things to do with friends.

Read	Play	Share	Hug	Help

Things not to do with friends.

	<u>-</u>			
Fighting	Pulling Hair	Teasing	Make them cry	Bullying

<u>Activity 1</u>

Label the pictures correctly.

Read	Fighting	Share	Cry	Help
Play	Pulling hair	Hug	Teasing	Bullying

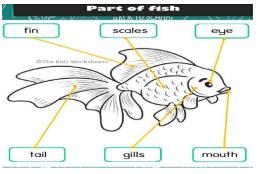
Subject: Learnir	g to Know	(E/S)	Year: 2	Name:
Strand	L	iving Things		
Sub Strand	F	Fishing		
Content Learning C	utcome	 To be able fish. 	e to understand v	what is fishing and label the parts of a
<u>New Words</u> fishing	line	water	spear	net

Lesson Notes

- A fish lives in the water.
- Fish can be found in the river and sea.
- Fishing is when people go and catch fish.

Parts of a fish.

Read and learn.



Functions of parts of a fish

<u>Eye</u> - helps in seeing.
<u>Gills</u>- helps in breathing.
<u>Mouth</u>- helps fish to feed.
<u>Tail</u>- helps the fish to move forward.
<u>Fins</u>- Helps to change direction, stay upright, and move forward in the water.
Scale- helps fish to swim in water.

Activity 1

Fill in the blanks using the words from the word list.

Parts of the fish	Function
Mouth	Helps fish to feed.
Tail	Moves the fish forward.
Scale	Helps fish to swim in water.
Fins	Helps to change direction, stay upright, and move forward in the water.
Eye	Helps in seeing.
Gills	Helps in breathing.

							9
β	_				-		
	Eyes	gills	tail	mouth	fin	scale	
							J
U							

Subject: Language, Literacy and Communication (Hindi) Year: 2 Name:

Strand	बोलो, पढ़ो और लिखो ।
Sub Strand	नम्बर का ज्ञान ।
Content Learning Outcome	नम्बर का ज्ञान और चित्र गिन कर सही नम्बर लिखे ।

Lesson Notes

सिखो

I		
	ਕਟਜ	ਸਟਰ

नगर	बटन	सड़क	नहर	बहन	मदन	नमक	मटर	बदन	
				मेरा गि	ਸੋਰ				
			मेरे	मित्र का न	ाम राजू है ।				
			5	ाह एक लड़	का है ।				
			वह	एक अच्छा	लड़का है ।				

गिनती

Hindi	हिन्दी	Means	Pro-nounced (ish)	\bigcirc		
8	एक	1	ek	1. A. A.	**** *	<u> </u>
२	दो	2	do	शून्य	एक	दो
а а	तीन	3	teen			
8	चार	4	char		<u></u>	<u> </u>
4 or 4	पाँच	5	panch	तीन	चार	पाँच
હ્	ਲੈ	6	che			
9	सात	7	saat	छ:	सात	 আত
5	आठ	8	aaht			
9	नौ	9	nau			
30	दस	10	das		नौ	दस

अभ्यास

गिन कर लिखिए ।

*	**	$\star \star \star \star$	$ \begin{array}{c} \star \star \star \\ \star \star \star \end{array} $	$\overset{\star \star \star \star \star}{\star \star \star \star}$
8	2	8	ξ	९
$\star \star \star$	***	$\overset{\star}{\overset{\star}{\overset{\star}{\overset{\star}{\overset{\star}{\overset{\star}{\overset{\star}{\overset{\star}$		$ \begin{array}{c} \star \star \star \star \\ \star \star \star \\ \star \\ \end{array} $
Ş	ц		۷	J9
		१०		

SANGAM EDUCATION BOARD – ONLINE RESOURCES