Subject: Language, Literacy and Communication (English) Year: 2 Name: _____

Strand	Listening and communicating
Sub Strand	Listening, speaking and communicating
Content Learning Outcome	To be able to understand what are opposites and complete the given activity.

New Words

Happy sad catch throw dirty clean day night

Opposites

Boy - Girl

Day - Night

Dirty - Clean

Up - down

Big - small

Happy - sad

Catch - throw

Activity 1

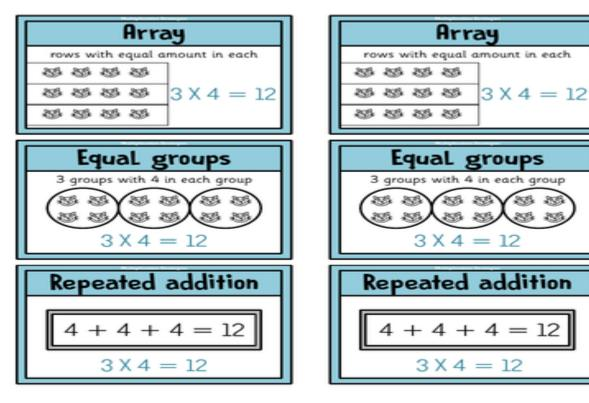
Write the opposites of each word correctly.

- 1. Boy girl
- 2. Day night
- 3. Dirty clean
- 4. Up down
- 5. Big small
- 6. Happy sad
- 7. Catch throw

Subject: Learning to Know (Maths) Year: 2 Name:

Strand	Numbers
Sub Strand	Repeated Addition
Content Learning Outcome	To be able to do multiplication as repeated addition.

Lesson Notes



Activity 1

Fill in the blanks.

$$3 \times 10 = 30$$

$$4 \times 7 = 28$$

$$3.) 6 + 6 = 12$$

$$2 \times 6 = 12$$

$$2 \times 5 = 10$$

$$3 \times 8 = 24$$

2034 NANUKU SANGAM SCHOOL NEW TERM RE-ALIGNED WORKSHEET 4

Subject: Veika Vaka-viti Year: 2 Name: _

STRAND	Vakarorogo kei na Cavuti ni vosa
Sub-Strand	Na Veivanua e vakayagataki kina na vosa
Content Learning	Vakadikeva na I tukutuku e rogoci me saumi kina na taro kei na kena
outcome	vakadewataki ena veigaunisala duidui ni vakau itukutuku.

VOSA VOVOU

Vulica na veivosa vovou ogo.

- 1. E dau 2. waqa 3. katakata 4. kakana 5. cara. 6. kena 7. qoca 8. vavi
- 9. lovo 10. buka 11. keli 12. kina 13. vakaituvi 14. bulu 15. buta 16. O ya 17. i tutu

Vola e so na vosa mo vakacavara kina na i yatuvosa me baleta na lovo.

- a. E dau cara na __lovo me caka na vavavi ____.

 b. E dau __vavi na kakana dina kei na kena i coi ____.

 c. E dau waqa na kena __buka ka tubu na lovo ____.

 d. E dau bulu ni sa katakata na __vatu ni lovo ____.
- 2. Wirina na vosa veibasai...
 - a.) keli bulu / were
 - b.) katakata sa qa / batabata
 - c.) <u>buta-</u> vavi / <u>droka</u>
 - d.) waqa boko / cara

Subject: Living and Learning Together Year: 2 Name:

Strand	Myself and others
Sub Strand	Relationships and Emotions
Content Learning Outcome	Understand what is respect and the ways in which one can show
	respect.

New Words

Respect talk manners eat dress sit

Lesson Notes

- Respect is the way we present ourself to others.
- Ways in which we can show respect are:

Way we talk

Listening to what is being told.

Way we dress.

Way we eat.

Helping others.

• We should respect:

Parents

Teachers

Elders

Life

Small children

Activity 1

Write <u>Yes</u> or <u>No</u>

- 1. We should respect our parents. Yes
- 2. Respect is the way we present ourself to others. Yes
- 3. We should not help others. No
- 4. We should respect life. Yes
- 5. We should shout at others. No
- 6. Respect can be shown in many ways. Yes

Subject: Physical Development, Health and Well Being Year: 2 Name:

Strand	Safety
Sub Strand	Personal Safety
Content Learning Outcome	To be able understand what is safety and the things we should play with and the things we should not play with.


New Words

Safety hammer knife needle scissors iron

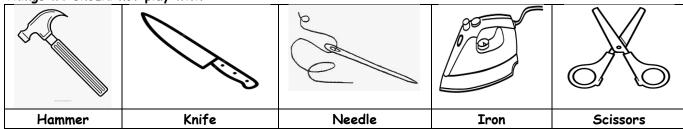
Lesson Notes

Safety means the ways we can protect ourself from injuries.

Things we should play with:



Things we should not play with:



Activity 1

Circle the things we should play with and cross the things we should not play with.



Subject: Learning to Know (E/S) Year: 2 Name:

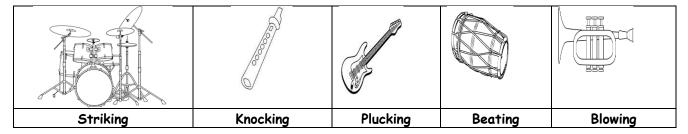
Strand	Matter
Sub Strand	Music
Content Learning Outcome	To be able to understand how musical instruments make musical sounds.

New Words

Blowing knocking beating striking plucking

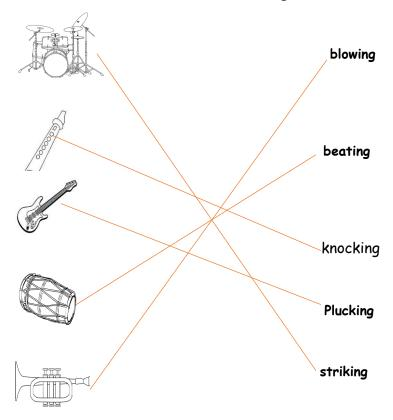
Lesson Notes

- Music is a sound we like to hear.
- We hear using our ears.
- Ways in which musical instrument make musical sounds.



Activity 1

Match the musical instrument to the right musical sounds.



SANGAM EDUCATION BOARD - ONLINE RESOURCES

Subject: Language, Literacy and Communication (Hindi) Year: 2 Name:

Strand	बोलो, पढ़ो और लिखो ।
	पढ़ो और लिखो ।
Content Learning Outcome	विलोम शब्द को पढ़े और समझे ।

Lesson Notes

सिखो

कलम कमर सड़क मटर मगर

विलोम शब्द (Opposites)

लड़का - लड़की

दिन - रात

बड़ा - छोटा

हँसना - रोना

ऊपर - नीचे

आदमी - औरत

अभ्यास

विलोम शब्द (Opposites)

लड़का - लड़की

दिन - रात

बड़ा - छोटा

हँसना - रोना

ऊपर - नीचे

आदमी - औरत