LESSON NOTE

School : Lovu Sangam School

Year:8

Subject : English Worksheet Term 3 Week 4 SOLUTION

STRAND	Reading and Viewing
SUB STRAND	Text types media. Everyday communication, literacy text.
CONTENT LEARNING	Discover familiar and unfamiliar texts relevant for a particular
OUTCOM	purpose.

COMPREHENSION

There are two passages in this Part. Read each passage carefully and then answer the questions that follow Passage 1 The Mermaid of Kona

Questions

- 1. What are the two types of work that Dana does as a result of her lovefor the ocean?
 - Singer and dancer Guitarist and pianist Α. B.
 - C. Fisherman and farmer
- Boat captain and surfer

D.

2010

- 2. When did she begin making mermaid tails? A. 2007 2008 С. 2009
- 3. The word lifeguard used in line 5 means
 - diver. C. transporter. A. D destroyer rescuer.
- 4. What does free diving mean?
 - A. Diving with equipment. B.
 - Diving with protective equipment.
 - Diving without protective equipment.
 - D. Diving with equipment in the deep sea.
- 5. How long has Dana been swimming with the creatures of Kona?
 - A. one year С. six years
 - B. two years ten years

Passage 2

- 6. Where was Pita sitting on that Sunday morning?
 - Α. C. in the ground in the sea B. in the house
 - in the gardens
- 7. The word **her** in line 4 is referring to Sera. C. Pita.
 - Dana. B. D. the narrator.

C.

- What was in Sera's hand? 8.
 - A. a book
 - B. a ball

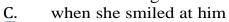
a plastic of flower a branch of flower

- 9. How did Sera go up the hill?
 - A. went by car
 - B. went by truck



ran up the hill walk up the hill

- 10. When did Pita look up to Sera?
 - A. when he saw her
 - B. when he thought of her

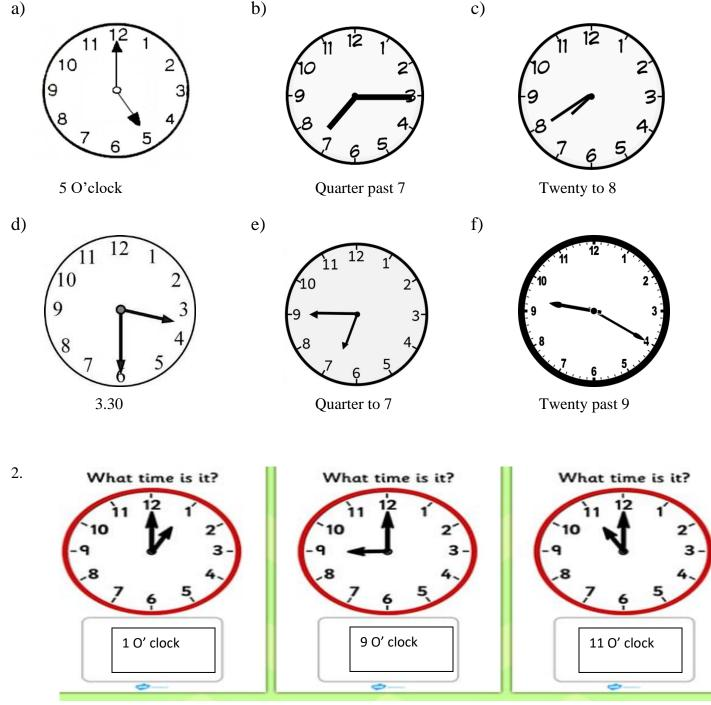


when he heard her voice

1075 LOVU SANGAM SCHOOLRE-ALIGNED CURRICULUM WEEK 4 - SOLUTIONSSUBJECT: MATHSYEAR: 8

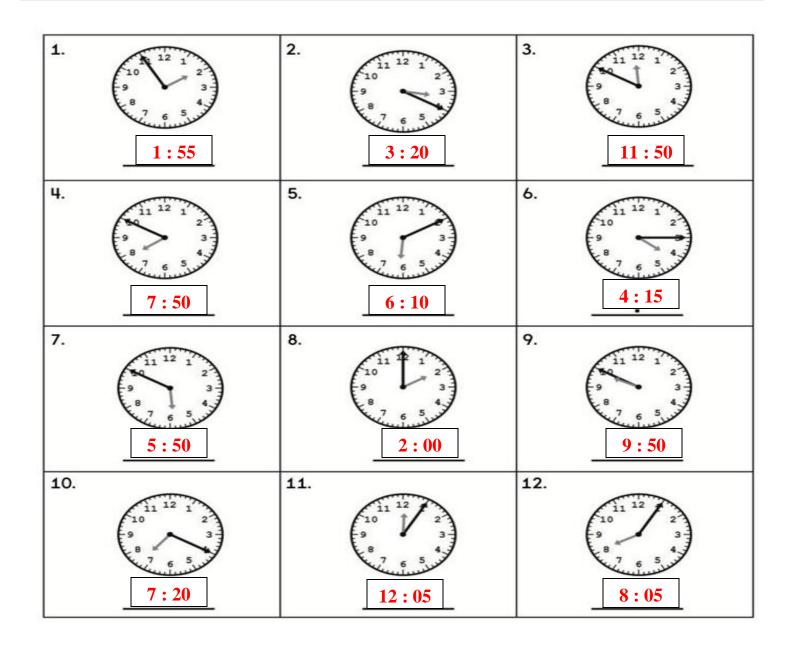
STUDENT ACTIVITY

1. Given below are some clock Faces. Draw the time written underneath them.



What Time is It?

Directions: Look at the clocks below. What time is it? Write the digital times beneath the clocks.



Write down the Correct Times Given below:



Convert these times into 24 hour clock times.

12 hour	24 hour
4:25am	0425 Hours
9:20am	0920 Hours
2:55am	0255 Hours
11:35am	1135 Hours
1:07am	0107 Hours
12:42am	0042 Hours
6:13am	0613 Hours

12 hour	24 hour
4:25pm	1625 Hours
9:20pm	2120 Hours
2:55pm	1455 Hours
11:35pm	2335 Hours
1:07pm	1307 Hours
12:42pm	1242 Hours
6:13pm	1813 Hours

Sunguin Lunumon Dourn Omme Meson ces

<u>1075 LOVU SANGAM SCHOOL</u> <u>HEALTHY LIVING YEAR 8</u> <u>SOLUTIONS WEEK 4</u> <u>Student Activity Sheet</u>

A: Fill in the blanks

world form pay community idea	world	form	pay	community	idea	
-------------------------------	-------	------	-----	-----------	------	--

- 1. Community service is based on the *idea* that it is a good thing to give without expecting anything.
- 2. Some do community service because they want to give back to their <u>community</u>.
- 3. Community service is simply working without **pay** in order to serve a common good.
- 4. All of them share the common theme of making the **world** around you a better place without being paid.
- 5. Community service is giving back to the community in some way, shape or <u>form</u>.

B: Short Answers

1. What is the main idea behind community service?

<u>It is a good thing to give without expecting anything in return, and that if everyone gives a little in their</u> <u>local community, the world can become a better place a little bit at a time.</u>

2. Why do people involve themselves in community service?

- All of them share the common theme of making the world around you a better place without being paid.

- Some people like to do community service because they simply feel that it's the right thing to do. -Some do community service because they want to give back to their community.

-Whether you come from a life of privileged or if you've had it a little rough, there is always someone who could use your help and your time, and for many, this is reason enough to work at giving back to their community.

3. Have you ever done any community service in your area? If so, explain. (Answers will vary)

-Yes, I have helped out making of the road in my community.

- I have helped out in cleaning the streams and creek in our village.

4. Name some volunteer groups in your community or in our country. <u>Women's Club, Mother's Club, Rotary Club and Red Cross</u>

<u>C: Creativity Section</u> Draw, colour and label "People helping out in their Communities" (Accept relevant Answers)



1075 LOVU SANGAM SCHOOL <u>YEAR 8</u> <u>VOSA VAKA VITI</u> <u>WORKSHEET #4 SOLUTIONS</u>

CAKACAKA LAVAKI

Wirina na matanivola e dodonu. Na taro e ke e vauci vata kina na cakacaka sa oti.

- 1. Sa daro na qito. Na vosa cava e na i yatu vosa e **nauni**?
 - A. Sa B. na Oqito D. daro
- 2. "Dou dau veilomani," a tataunaka na turaga.

Na i yatu vosa cava e vakasavuya vakadodonu na i yatu vosa e cake.

- A. A tataunaka na turaga meda dau veilomani.
- B. A tataunaka na turaga me ratou dau veilomani.
- C A tataunaka na turaga me datou dau veilomani.
 - D. "A tataunaka na turaga me ratou dau veilomani."
- 3. E <u>kuruseta</u> na loma ni vale na domo ni tagi nei Bulou.Na vosa e balebale vata kei na vosa ka toqai na rukuna na
 - A. voqa. (B. robota. C. rogoci. D. yanaka.
- 4. A tarogi Seru o Epeli se o cei e qaqa ena qito. Na taro cava nei Epeli e vakadigotaki donu?
 - A. O cei e qaqa ena qito? a taro ko Epeli.
 - B "O cei e qaqa ena qito?" a taro ko Epeli.
 - C. Seru! o cei e qaqa ena qito? a taro ko Epeli.
 - D. "Seru, o cei e qaqa ena qito?" a taro ko Epeli.
 - 5. Au na muri rau na noqu i caba i koronivuli.

Na i yatu vosa cava e vukica na i wiliwili ena i yatu vosa e cake, ki na lewe tolu?

- A. Keirau na muri ira na neirau i caba i koronivuli.
- B. Keitou na muri ira na neitou i caba i koronivuli.
- C Keitou na muri iratou na neitou i caba i koronivuli.
 - D. Keimami na muri ira na neimami i caba i koronivuli.

6. A cici muria na kalavo e dua na vusi loaloa.

Na vosa cava e na yatuvosa oqo e **vu**.

A cici B. kalavo C. vusi D. A

1075 LOVU SANGAM SCHOOL **RE- ALIGN CURRICULUM HOMESTUDY PACKAGE WEEK 4 - SOLUTION SUBJECT: HINDI** YEAR: 8



संज्ञ	Ţ				
	1. घर	2. सुमन / माँ		3. मोहन	
	4. फीजी / सूवा / राजधानी	5.पिताजी / खेत		6.बिमला / कपड़े	
सर्व	नाम				
क.	1. कहाँ	2. किसकी/ यह		3. किस	
	4. वह	5. तुम / जिस / वह/ वि	कसकी		
ख.	1. ये 1. चैन्द्र	2. किस 5. जाजर	3. उनके		
	4. कौन	5.अपना			
	বিষ্টাম	ण (Adjecti	ve)		
		अभ्यासः			
निम्न लिह्तित वाक्यों को अपनी पुस्तक में लिखकर विशेषण के नीचे रेखा					
वींचो :					
1. अरुन की मोटर लाल है।					
2. अन्धा व्यक्ति लाठी के सहारे चलता है।					
3.	3. बच्चे को गर्म दूध मत दो।				
4.					
5.	मेहनती किसान	सफल होते हैं	1		

LESSON NOTE

SCHOOL: Lovu Sangam School

YEAR: 8

SUBJECT:	Basic Science	Worksheet	week 4

STRAND	Energy	
SUB STRAND	Energy Source and Transfer	
CONTENT LEARNING	Investigate the transfer of some forms of energy and describe	
OUTCOME	the effect of energy transfer on certain materials.	

FORMS OF ENERGY

Exercise

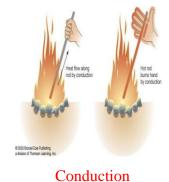
- 1. Write down three types of heat transfer.
 - Conduction
 - Convection
 - Radiation
- 2. List down two good conductors and two insulators of heat in the table below.

Conductors	Insulators
1. Steel, aluminum, silver	Plastic, Styrofoam
2. Iron, gold, copper,	Paper, rubber, glass

3. For each of the diagrams given below, state the type of heat transfer used.

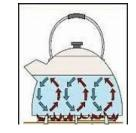


b)



Radiation

c)



Convection