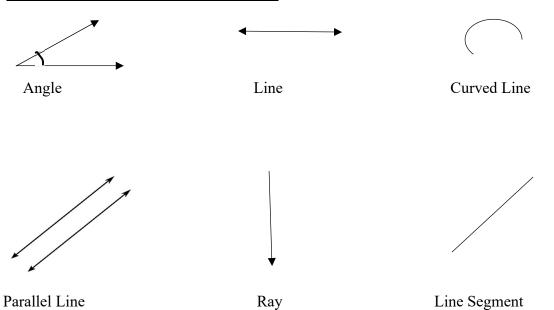
WEEKLY HOME STUDY PACKAGE # 15 SOLUTION

YEAR 3

NADI SANGAM SCHOOL WEEKLY HOME STUDY PACKAGE # 15 - Solution

SUBJECT: MATHEMATICS
YEAR 3

LESSON 1: Name the following figures.



LESSON 2: Complete the following table.

NAME	ILLUSTRATION	PROPERTIES
Line	-	A line goes on and on in both directions. It had no end points.
Line Segment		A line segment is a part of a line and it has two end points.
Ray		A ray has a line segment with only one end point. It goes in one direction.
Curve		A line which is not straight with any sharp edges. It is a smoothly flowing line.
Angle		An angle has two rays with the same end point. The point where the two rays meet, forms an angle.
Parallel Lines	*	Two lines on a plane that never meet. They are always the same distance apart.

LESSON 3: Read the instructions carefully and then name the shape.

a. I'm made of 3 line segments and have 3 angles. What shape am I?

Triangle

b. I'm made of only a curved line with no angles? What shape am I?

Circle or Oval

c. I'm made of 4 same sized line segments with 4 angles. What shape am I?

Square

LESSON 4: Name the lines you see in the pictures below.









Ray Parallel Lines Curved Lines

WEEKLY HOME STUDY PACKAGE #15(Solution)

SUBJECT : English YEAR/ LEVEL : 3

STRAND	Writing and Shaping
CONTENT LEARNING OUTCOME	Construct legible and logical images, sentences
	and paragraphs to express ideas.
TOPIC	Word Formation (Prefix or Suffix)

Lesson Notes

Suffix

A suffix is a group of letters added to the **end** of a word.

A suffix changes a word's meaning or makes a new form of the word.

-ful is a suffix

-ly is a suffix

Example

- 1. Help + ful = helpful
- 2. Sad + ly = sadly

Prefix

A prefix is a group of letters placed at the **<u>beginning</u>** of a word that changes its meaning.

Example

- 1. Un + like = unlike
- 2. Dis + agree = **dis**agree

Activity

Make a new word by using the prefix or suffix.

<u>Prefix</u>	<u>Suffix</u>
1. Port - airport	care - careless
2. Certain - uncertain	cheer - cheerful
3. Play - replay	hope - hopeless
4. Correct - incorrect	pain - painful
5. Polite - impolite	harm - harmless
6. Place - replace	use - useless
7. Regular - irregular	faith - faithful

WEEKLY HOME STUDY PACKAGE #15(Solution)

SUBJECT : Elementary Science

YEAR/LEVEL: 3

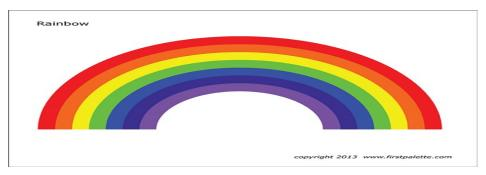
STRAND 4	Earth and Beyond
CONTENT LEARNING OUTCOME	Observe and record information overtime
	about the major visible features of the day and
	night sky.
TOPIC	Our Solar System

Lesson Notes

Rainbow

Did you know that the sun's light is really made up of the seven colours in the rain bow.

It is true .When all the colours are mixed together they give off what is called white light.The colours are red,orange, yellow, green, blue, indigo, and violet.An easy way to remember the colours of the rainbow is ROY G BIV.A rainbow occurs when it is raining in one part of the sky and sunny in another.The colours that we see reflected from white light on to a clear surface is called a spectrum.



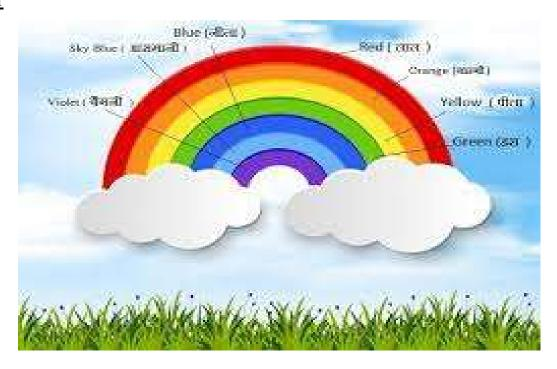
Sundials

The shadow created by the sunlight can be used to tell the time .Sundials are the oldest known instruments for telling time. The surface of a sundial has markings for each hour of daylight. As the sun moves across the sky, another part of the sundial casts a shadow on these markings. The position of the shadow shows what time it is.



NWE

Activity 1



Activity 2

Make a sundial from a paper plate

Materials

Cayons ruler

Paper Plate straw

Pencil

Pushpins



1076 NADI SANGAM SCHOOL WEEKLY HOME STUDY PACKAGE #15 SOLUTION

SUBJECT: HEALTHY LIVING

YEAR/ LEVEL: 3

Strand 4	Personal and Community Health.
Content learning outcome	Express and predict how individual behaviors can harm or help the environment.
Topic	Diseases caused by contaminated water.

Questions

1. What do you understand by contaminated water.?

Contaminated water simply means dirty water. Water that has been made dirty:

- by humans throwing rubbish.
- By factories that dump their waste in rivers and lakes.
- By animals drinking and bathing in rivers and lakes.
- 2. What will happen if you drink dirty water?

Drinking dirty water will make you sick.

3. What should you do to dirty water so that it can be used?

Dirty water should be boiled so that it can be used.

Boiling the dirty water will kill all the germs in it.

4. Name some sickness or diseases caused by drinking dirty water.

Sickness such as diarrhea, typhoid, dysentery and cholera.

5. What are the symptoms of drinking dirty water?

The symptoms of drinking dirty water are nausea, vomiting and diarrhea.

6. Name some source of drinking water.

Tap, well, tank, spring water, rivers, streams, lakes and rain water.

WEEKLY HOME STUDY PACKAGE #15 SOLUTION

SUBJECT: SOCIAL STUDIES YEAR/ LEVEL: 3

STRAND 4	Resources and Economic Activities
CONTENT LEARNING OUTCOME	Use and Management of Resources
TOPIC	Taking good care of my belongings

Answer the Questions

- How long does it take Paula to work from home to school?
 45 MINUTES
- 2. When does Paula pack his personal resources for school?
- He packs all his personal resources for school every night before he goes to bed.
 - 3. How many personal resources does Paula have for school?

 He has a small pencil which he has been using for two weeks now, a small rubber, a broken ruler, his toothbrush and a water bottle.
 - 4. Do you think he has enough?

No

- 5. How many personal resources does he have at home?

 He has only four pants, two t-shirts, three underpants, two sulus and two shirts for church.
- 6. Do you think he has enough?

<u>No</u>

7. What lessons did you learn from Paula's story?

To take good care of your personal resources.

To eat healthy local fruits.

<u>1076 NADI SANGAM SCHOOL</u> WEEKLY HOME STUDY PACKAGE #15 (SOLUTION)

SUBJECT: HINDI YEAR/ LEVEL:3

STRAND	Writing and Shaping
CONTENT LEARNING OUTCOME	Recognize the significance of applying
	appropriate text types.
TOPIC	कविता

मदकची

पीकर मदक मदकची एक चला कहीं को लाठी टेक

> चलते चलते पीनक आई गिरा भूमि पर धड़ से भाई

हुआ होश तब उठा विचारा बोला किस ने धक्का मारा

> चला गया वह कहाँ गैवार मुझे व्यर्थ ही धक्का मार

होता तो बतलाता आज झपट पकड़ता जैसे बाज

> मार रहा था शेखी यों ही उड़ कर आई मक्खी त्यों ही

शीध्र नाक पर वैठी जाए इसने उसको दिया उड़ाए



वह मक्खी फिर फिर के आवे वह उसको तब तुरन्त उड़ावे

एक बार रिस इस को आई काद छुरी झट नाक उड़ाई



इतने पर कहता नादान अब बैठेगी कहाँ अजान

जो यह मदक न पीता होता पागल सा हो नाक न होता

> ऐसों से बस दूर रहेंगे कभी नशा हम नहीं करेंगे

दिए गए शब्दों में से सही शब्द को चुन कर रेखांकित करें।

- १. मदकची (<mark>लाठी</mark>, छड़ी, पेटी) लेकर चला।
- २. उसको (<mark>मक्खी</mark>, मच्छर, मधुमक्खी) ने तंग किया।
- ३. गुस्सें में उसने (कान, उँगली, <mark>नाक</mark>) काट डाली।
- ४. यदि वह (दूध, <mark>मदक</mark>, चाय) नहीं पिया होता तो उसकी (कान, <mark>नाक</mark>, आँख) नहीं जाती।

