## <u>1075 Lovu Sangam School</u> <u>Weekly Home Package -12</u> <u>Literacy-Solution</u>

Year:2

Activity 1: Circle the sounds in the story.

sh ou er sn ar

Activity 2: Look, cover and write.

1.	Snow	snow	snow	snow
2.	blanket	blanket	blanket	blanket
3.	parents	parents	parents	parents
4.	shoulder	shoulder	shoulder	shoulder
5.	Cold	cold	cold	cold

**<u>ACTIVITY 3</u>**: <u>Answer the following questions.</u>

- 1. What is the **title** of the story? The First Snow
- 2. Where were you shivering? In the blanket
- 3. Who was barking at your window? The dog Tommy was barking from the window
- 4. What did you see everywhere? The Snow
- 5. Did it **snow** in your village **before**? Yes/No

## Activity 4: Matching

Write the past tense of the verbs				
Present Tense	Past Tense			
1. Give	gave			
2. Hear	heard			
3. Begin	began			
4. Beat	beaten			
5. Choose	chose			

6. Come	came
7. Feed	fed
8. Swim	swam
9. Keep	kept
10. Meet	met

1075 Lovu Sangam SchoolWeekly Home Package -13Literacy-Solution

## My Christmas Party

My name is Billy. There is a Christmas party at my home today. My mom is baking a plum cake. I am decorating the Christmas tree. My dad is packing the gifts for my friends.

#### 1. Who is hosting the party?

- a. Sam b. Kate 🔵 Billy
- 2. Which cake is Billy's mom baking?

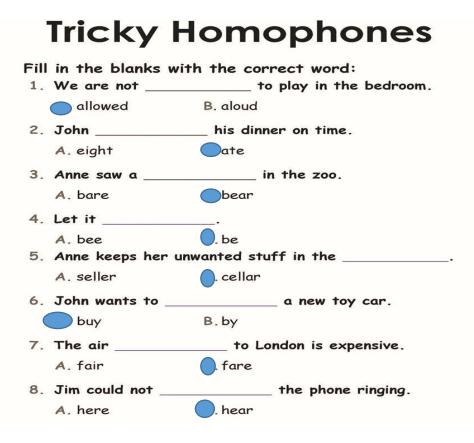
plum b. orange c. pineapple

#### 3. Who is decorating the Christmas tree?

a. mom . Billy c. dad

#### 4. Who is packing the gifts?

a. mom . dad c. Billy



#### Activity :3

- 1. Highest
- 2. Buy
- 3. Running
- 4. Buzz
- 5. Trace
- 6. Photo
- 7. crying

# <u>1075 – LOVU SANGAM SCHOOL</u> <u>YEAR 2</u> <u>LIVING AND LEARNING TOGETHER</u> <u>SOLUTION 12</u>

Activity: Label the pictures correctly by using the words in the box








diya



sweets



fireworks rangoli diya sweets

fireworks

#### <u> 1075 – LOVU SANGAM SCHOOL</u>

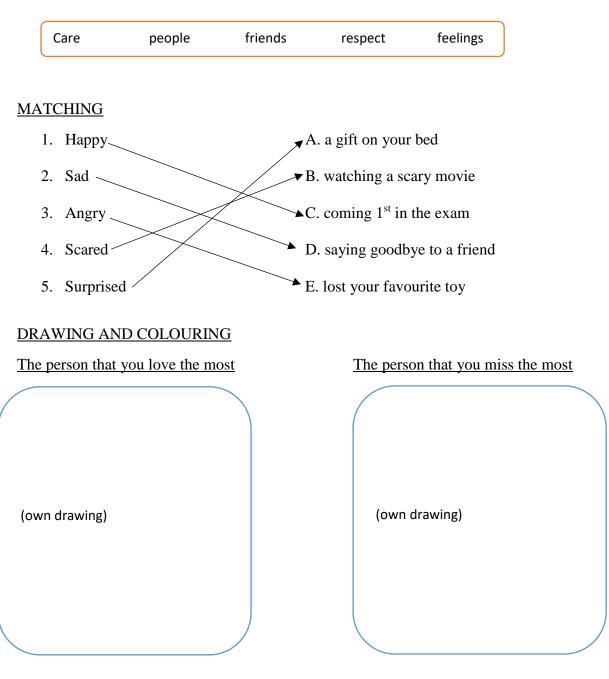
#### YEAR 2

#### LIVING AND LEARNING TOGETHER

#### **SOLUTIONS**

#### FILL IN THE BLANKS

- 1. We must <u>respect</u> others.
- 2. It is good to get to know other <u>people</u>.
- 3. Emotions are also called <u>feelings</u>.
- 4. We can share things with our <u>friends.</u>
- 5. We must take <u>care</u> of each other.



## 1075 Lovu Sangam School Weekly Home Package-12 Numeracy-Year 2-Solution

$\frac{\text{Activity: }1}{1  \text{6kg} = 600  \text{g}}$	6, 1000  grams = -1  kg
1. $6kg = \600\g$	6. 1000 grams =1kg
2. 2kg =2000g	7. 8000 grams =8kg
3. 1 kg =1000g	8. 4000 grams =4_kg
4. 5kg =5000g	9. 2000 grams =2_kg
5. 4 kg =4000g	10. 3000 grams =3kg
Activity: 2 1. grams 2. grams 3. gams 4. grams 5. Kilograms 6. grams	
$\underline{\text{Activity: 3}}$ $\underline{\text{Use}} > , < \text{or} =$ $1.5000 \text{ [s] 1kg 2.4kg [-] 46}$	000g 3. 8kg <u>&gt;</u> 4000g

4. 1000g \_\_\_\_\_ 1kg 5. 10kg \_\_\_\_\_ 10000g

Sangam Education Board – Online Resources

<u>Activity: 1</u> <u>Addition</u>	<u>1075 Lovu Sangam School</u> <u>Weekly Home Package-13</u> <u>Numeracy-Year 2-Solution</u>				
a. 1 4 7 + <u>6 5</u>	b. $2 4 9$ + $5 4$	c. 4 8 0 + 9 6	d. 7 2 4 + 7 7		
_21_2_	3_0_3_	5_7_6	_801_		
e. 3 3 8	f. 7 6 1	g. 6 2 3	h. 584		
+ <u>1 6 4</u>	+ <u>1 3 9</u>	+ <u>4 7 9</u>	+ <u>2 1 5</u>		
_502_	900_	1 1_0_2	_799		
Activity: 2 Subtraction					
2 3 2 8	b. 1 6 9	c. 9 4 3	d. 5 1 7		
- <u>68</u>	- 74	- 52	- 6 3		
26_0_	95_	89_1_	454_		
7 12 e. 8 3 6	4 f. 5 4 5	g. 9 0 5	6 h. 7 3 4		
- 2 6 8	- <u>3 8 5</u>	<u>-628</u>	<u>-461</u>		
_5_ 6_8_	_160_	277_	_2_ 7_3		

## Word Problems

1. 114 birds were sitting in a tree. 21 more birds flew up to the tree. How many birds were there altogether in the tree?

114 + 21 = 135

- 2. 29 birds were sitting in a tree. Some more fly up to the tree. Then there were 142 birds in a tree. How many more flew up to the tree?
  142-29 =113
- 3. Beth has 74 crayons. She gives 25 of them away to Jen. How many crayons does Beth has left? 74-25 = 49

# <u>1075 – LOVU SANGAM SCHOOL</u> <u>YEAR 2</u> <u>LEARNING TO KNOW – SCIENCE</u> <u>SOLUTION 12</u>

Activity: Label the sources of water pictured below:tapspringriverImage: Spring in the sources of water pictured below:Image: Spring in the sp

Tick or Cross in the box

- 1. We need water every day. (tick)
- 2. We must waste water. (cross)
- 3. We can store water in the clean container. (tick)
- 4. Water from the river is clean. (cross)
- 5. Turn off the tap if you're not using it. (tick)

# <u>1075 – LOVU SANGAM SCHOOL</u> <u>YEAR 2</u> <u>LEARNING TO KNOW – SCIENCE</u> <u>SOLUTION 13</u>

#### Activity: Let us make our wind indicator (Parent's supervision)

1. Materials:

Plastic cups/cardboard, straws/ruler, a straight stick

2. Instructions:

You can make any of the two indicators in the picture

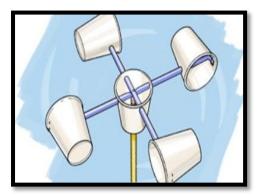
Use a scissors to make holes in the cups and to cut out your arrow


Insert the straws in the holes and use the stick to hold your indicator up/straight.

Ruler will be used for the second one to hold the arrow and cardboard rooster.

Place the indicator outside on a windy day and observe.

#### (SHOULD LOOK LIKE THIS)





## <u>1075 Lovu Sangam School</u> <u>Weekly Home Package-13-Solution</u> <u>Vernacular Year: 2</u>

Activity: 1

1. इन्द्रधनष

- 2. पतंग
- 3.लड़कियाँ
- 4.रंग-बिरंग
- 5. गुब्बारा

6.लड़के

Activity: 2

- 1. रीता कल पिकनिक गईं थी
- 2. बंदर भाग बहुत ज़ेर से
- 3. अमन किताब पढ़ता है
- 4. राजू ने दूध पिया

#### <u>1075 Lovu Sangam School</u> Weekly Home Package-12-Solution Vernacular Year: 2

#### Activity: 1

- 1. उपवन
- 2. झूला
- 3. तितलियाँ
- 4. गेंद
- 5. कार

Activity: 2

- 1. ट
- 2. ग
- 3. न
- 4. स
- 5. च
- 6. ल
- 7. क
- 8. ग
- 9. झ
- 10. र

Activity: 3

कौन

मुझे

मरा

आपका

কুछ

वह

किसकी

#### <u>1075 – LOVU SANGAM SCHOOL</u>

#### YEAR 2

#### PHYSICAL DEVELOPMENT, HEALTH AND WELL BEING

## SOLUTIONS 13

#### Activity: Draw, Label and colour the correct items in the box:

Burn

Bury

(draw papers, plastic, cardboard)

(draw bottles, glass, tins, cans)

compost

(draw leaves, grass, food rubbish, peelings)

#### <u> 1075 – LOVU SANGAM SCHOOL</u>

#### <u>YEAR 2</u>

#### PHYSICAL DEVELOPMENT, HEALTH AND WELL BEING

#### SOLUTIONS 12

Activity: Write Yes or No below the pictures on how to keep our public places clean.





No



No

Yes



Yes



Yes



#### <u>1075 – LOVU SANGAM SCHOOL</u>

## YEAR 2

#### I-TAUKEI

Vola Vakadodonu na yatuvosa era. Mo vakayagataka na matanivola levu kei na cegu levu.

- 1. oqo na noqu kato ni vuli <u>Oqo na noqu kato ni vuli.</u>
- 2. au a rogoci e dua na domo <u>Au a rogoca e dua na domo.</u>
- 3. na neitou koli e loaloa <u>Na neitou koli e loaloa.</u>
- 4. au sa via kana <u>Au sa via kana.</u>
- 5. au na qai gade yani <u>Au na gade yani.</u>
- 6. e rawa ni qalo ko koya <u>E rawa ni qalo ko koya.</u>
- 7. ena qai lesu mai ni mataka Ena qai lesu mai ni mataka.

# <u>1075 – LOVU SANGAM SCHOOL</u> <u>YEAR 2</u> <u>I-TAUKEI</u> <u>SOLUTION 12</u>

## Acitivity: Vola vakadodonu na yatuvosa ka me tekivu ena matanivola levu.

- 1. au dau taleitaka na sisili. Au dau taleitaka na sisili.
- 2. keitou dau lako ena gauna ni sereki. Keitou dau lako ena gauna ni sereki.
- 3. esa dua na ka taleitaki dina. <u>Esa dua na ka taleitaki dina.</u>

#### Activity: Biuta na i cegu levu (full stop) ena yatuvosa era.

- 1. Na yacaqu ko Inise.
- 2. Au a gade ki Suva.
- 3. Na taciqu ko Mataiasi.