Year:4

Subject: English

Worksheet #: 18

Strand	Listening and Speaking / Reading and Viewing / Writing and	
	Shaping	
Sub Strand	EN4.1.1 Text types- media, everyday communication, Literary	
	texts. EN4.2.4 Language Learning processes and strategies.	
	EN4.3.2 Language Features and rules	
CONTENT LEARNING	Examine and interpret ideas from written text.	
OUTCOME Concepts and		
skills and attitudes		
istening & Sneaking.	•	

Listening & Speaking:

Listen to the 7pm news on FBC T.V/ Radio Broadcast by Ministry of Education and interpret ideas and news from the broadcast.

Reading & Viewing: My Favourites

Read and answer the following questions about yourself.

1. What's your favourite	0 10						
1. What's your favourite food?							
2. What's your favourite drink?							
3. What's your favourite	animal?						
4. What's your favourite	TV show?						
5. What's your favourite	game?						
6. What's your favourite	colour?						
7. What's your favourite	movie?						
8. What's your favourite	snack?						
9. What's your favourite							
10. What's your favourite	e English word? _						
\succ Learn the spelling of f	avourite.						
Writing & Shaping:	Question	Words					
1 0	Question When	Words Where	Why	How	Is	Does	
Writing & Shaping:	When	Where		How	Is	Does	
Writing & Shaping: Who What	When d bank to complet	Where		How	Is	Does	
Writing & Shaping:WhoWhatUse the words in the words	When d bank to complet e you?	Where		How	Is	Does	
Writing & Shaping: Who What Use the words in the wor 1 old and	When d bank to complet e you? our pencil?	Where		How	Is	Does	
Writing & Shaping: Who What Use the words in the wor 1 old ar 2 this you	When d bank to complet re you? our pencil? 1 live?	Where		How	Is	Does	
Writing & Shaping: Who What Use the words in the wor 1 old ar 2 this you 3 do you	When d bank to complet e you? our pencil? 1 live? ur birthday?	Where te each quest		How	Is	Does	
Writing & Shaping: Who What Use the words in the wor 1. 1. old ar 2. this you 3. do you 4. is you	When d bank to complete re you? our pencil? 1 live? ur birthday? friend want to play	Where te each quest y?		How	Is	Does	

8. ______ sits at your table?

Year: 4


Worksheet #: 16

Subject: Mathematics

Strand	Chance and Data
Sub Strand	Data Representation and Interpretation
Content Learning	*Draw a simple table from a set of information gathered.
Outcome	*Interpret and read the data on a given table or data as it appears on a
	table, bar graph or pictograph.


REVISION

ACTIVITY:




Jake recorded the number of pizzas sold over five days. Read the chart and answer the questions.

Day	Number of pizzas sol	d
Monday	****	
Tuesday) 🕄 🕄
Wednesday	***	
Thursday		0 🚯
Friday		
2. Which day di 3. Which day di 4. Which day di	zzas did he sell on Thursday? d he sell the least pizzas? d he sell the most pizzas? d he sell 25 pizzas?	
5. How many pi Nednesday?	zzas did he sell on Monday and	
5. Were more p	izzas sold on Monday or Friday?	
7. How many le Thursday?	ss pizzas were sold on Friday than	
How many pi	zzas did he sell in five days?	



Pictograph Practice



School : Lovu Sangam School

Year/ Level : 4 WORKSHEET # 18

Subject : Healthy Living.

Strand	Personal and Community Health.
Sub Strand	Civic Pride
Content	Recycle old materials to appreciate available resources.
Learning	
Outcome	

Recycling of Resources.

1.Recycling is a process of changing waste materials into new products to prevent waste of useful materials.

2. This will reduce the consumption of fresh raw materials eg. cutting down trees to make papers, we can recycle old papers.

3.Reduces energy usage and air pollution (from burning) waste disposal.

4.Reduces lower green house gas emissions (carbon dioxide) from burning and emissions from factories.

5.Natural materials is conserved and managed.

<u>Activity</u>

Things we can recycle are **papers**, **bottles**, **tins** and **cans**.

1. Choose one of the recycle items above and explain how you can recycle it .

School: Lovu Sangam School

Year: 4

Subject: Hindi

Worksheet #: 18

सुनना एवं बोलना / पढ़ना एवं सर्वे क्षण करना / लिखना एवं निर्माण करना/
संंस्कृति
सुनना एवं बोलना मूल-पाठ के प्रकार- मीडिया,साधार संप्रेषण, साहित्यि क विषय
पढ़ना एवं सर्वे क्षण करना सामाजिक व सांस्कृतिक संदर्भ और परिस्थितियाँ
लिखना एवं निर्माण करना भाषा की विशेषताएँ एवं नियम संस्कृति कला व शिल्प
उचित विराम तथा वर्तनी व व्याकरण के नियमों को सरल विषयों में व्यक्त करना

<u>REVISION:</u> पढ़ना एव सवक्षण करना

कौवा का रंग काला कैसे हुआ

कौवे के रंग के बारे में एक पुरानी कहानी है । एक ऋषि ने कौवा को अमृत खोजने भेजा,लेकिन उन्होंने यह सावधान

किया कि सिर्फ अमृत ही लानी है, उसे पीना नहीं है । एक साल की मेहनत के बाद सफेद कौवा को अमृत मिली । पीने की चाहत कौवा रोक नहीं पाया और अमृत को पी लिया ।

फिर आकर ऋषि को सारी जानकारी दी । इस पर ऋषि गुस्से में आ गए और कौवा को श्राप दिया और अपने कमंडल के काले पानी में उस कौवा को डूबो दिया । सफेद कौवा काले रंग का बन कर उड़ गया । तभी से कौवा का रंग काला हो गया ।

प्रश्न

१. किसने कौवा को अमृत खोजने के लिए भेजा था ?				
२. कितने साल बाद कौवा को अमृत की जानकारी मिली ?				
३. कौवा को किस बात के लिए सावधान किया गया था ?				
४. गुस्से में आकर ऋषि ने कौवा	को क्या किया ?			
५. कौवा काला कैसे हो गया था	?			
<u>लिखना एवं निर्माण करना (Writi</u>	ng and Shaping): व्याकरण और प्रयोग			
अ. सही जवाब के बगल वाले अध	तर पर गोलाकार निशान बनाइए ।			
१. आन्वी की शादी होने	है ।			
क. वाली	ख. वाला			
२ पुस्तक फट गई	हे है ।			
क. मेरीं	ख. मेरी			
३. आयुष का घर बहुत	है ।			
क. बड़ा	ख. बडी़			
४. होली रंगों त्योहार माना जाता है ।				
क. कि	ख. का			
५. इन के साथ तुम मत खेलो ।				
क. बच्चों	ख. बच्चा			

School : Lovu Sangam School

Year/Level: 4 WORKSHEET # 18

Subject :NA VEIKA VAKA-VITI: E NA E KA VA NI YABAKI

Strand	Volavola kei na Bulibuli.
Sub Strand	Bulia e dua na i okaoka ni tukutuku veikauyaki kei kena volai me vakadewataka ka vakamacalataka kina na nanuma ena rai e duidui.
Content	Na vulici ni vosa kei na gaunisala ni kena kena vakatavulici.
Learning	
Outcome	

VOSA VEIBASAI

darama vesuka cekata vakaduria luvata momona sere vovodea vakatikina qana

- 1. Lewena _____
- 2. Taucoko _____
- 3. Titobu _____
- 4. Vesu _____
- 5. Lala _____
- 6. Daramaka _____
- 7. Vakabalea _____
- 8. Ologa _____
- 9. Sereka _____
- 10. Tubua _____

Vakacavara na i yatu vosa.

- 1. E na gauna e liu _____
- 2. Na i wau sad au _____
- 3. Ni sa ra lotu na noda qase ______.
- 4. E dina ni levu sara _____
- 5. E vakayagataki talega na _____

Vakadodonutaki vosa.

- 1. e ratou na tokatu mai e na siga tusiti ko rusi manoa kei Apisai.
- 2. e na kele mai bua na tui cakau e na siga ni mate.
- 3. e na lako dina li mai ko mere e na vula ko tiseba

School : Lovu Sangam School

Year/Level: 4

WORKSHEET # 18

Subject : Social Studies.

Strand	Resources and Economic Activities	
Sub Strand	People and Work	
Content Learning Outcome	Gather information on services that are available in their communities and compare different roles they play in helping people.	

People Who Help Us

- 1. **Teacher** in school, teachers teach us how to read, write and good values I must follow every day. Always respect and listen to your teachers.
- 2. **Doctors / Nurses-** They help us when we are sick. They give us medicines and treat our cuts and wounds. Always go to the hospital when you are not feeling well.
- 3. **Priests / Pundits-** They teach us the good values we must follow in life. They help us to strengthen our relationship with God.
- 4. **Policeman / Policewoman** They catch the thieves. They patrol our community to keep us safe. We must call the police when we see anything suspicious.
- 5. **Farmers** They provide us with healthy fruits and vegetables every day. They make use of our land by farming.

Activity

Write down how these people help you in your community:

People who help us	How do they help us
1. Farmer	· · ·
2. Policeman/Policewoman	
3. Taxi Drivers	
4. Bus Drivers	
5. Doctors	
6. Priest	
7. Shopkeeper	
8. Teacher	

School: Lovu Sangam School

Year: <u>4</u>

Subject: Elementary Science .

Worksheet: #18

Strand	Earth and Beyond		
Sub Strand	Our Changing Earth		
Content Learning Outcome	Relate how living things are affected by daily and seasonal changes in the weather by observing, recording and drawing inferences.		

Types of Clouds

Kinds of Clouds				
	cirrus	White, feathery, highest		
	stratus	Wide blankets of gray, "high fogs" low		
Alle	stratocumulus	Gray, low in the sky, lumpy		
	cumulus	Puffy, flat bottoms, low in the sky		
	cumulonimbus	Thunderstorm clouds, look like mountains of verytall cumulus clouds		

Cumulus	Stratus	Cirrus
-Large ,fluffy white clouds	-Smooth grey clouds in flat	-Thin, wispy white clouds
-flat bottoms	layers	with feathery edges
-White with grey centers	-form low in sky	-made of tiny crystals
-appear on nice summer days,	-cover the whole sky	-highest clouds in the sky
fair weather.	-foggy conditions, light rain,	-seen when weather is cool
	snow drizzle.	and dry

Questions

1.Name the three main types of clouds

2. Which cloud is white with grey centers?

3. This cloud cover the whole sky ______.

4.Cirrus cloud is the _____ cloud in the sky.

5. What does Cirrus clouds look like?