NADI SANGAM SCHOOL WEEKLY HOME STUDY PACKAGE

24





Sangam Education Board – Online Resources

NADI SANGAM SCHOOL WEEKLY HOME STUDY PACKAGE # 24 SUBJECT: MATHEMATICS YEAR 3

	YEAR 3				
	QUESTION	WORKING	ANSWER		
1.	$\frac{5}{9} + \frac{3}{9} =$				
2.	There are 467 children in a school. If 281 are boys, then how many are girls?				
3.	What is the Place Value of 7 in 3 <u>7</u> 82?				
4.	What is the cardinal number of Set B?				
5.	There are how many days in 2 weeks?				
6.	What fraction of the shape is shaded?				
7.	Complete the pattern: 7,9, 11, 13,,,,				
8.	How many groups of five are in 20?				
9.	What shape is this?				
10.	Draw a Line Segment.				
11.	Father shared \$15 between his 3 kids. How much will each child get?				
12.	What is the time shown on the clock face? What is the time shown on the clock face?				

WEEKLY HOME STUDY PACKAGE #24

SUBJECT : English

YEAR/ LEVEL : 3

STRAND	Reading and Viewing
CONTENT LEARNING OUTCOME	Read and view with understanding a variety of texts and visuals to identify and interpret useful information
TOPIC	Punctuations

PUNCTUATIONS

Capital Letters. We use a Capital Letter : -at the beginning of a sentence.

The Full Stop. We use full stop at the end of a sentence and for abbreviations .

The Comma. We use comma to : Separate words in a long list. Separate phrases in a sentence.

Activity

Write the following sentences correctly.

a. my home is near the river_____

b. the curry is tasty

c. my grandmother is very kind

d. soccer is my favourite sport

e. my grandparents use chopsticks for eating my parents use fork and knife

WEEKLY HOME STUDY PACKAGE #24

REVISION

SUBJECT : Elementary Science

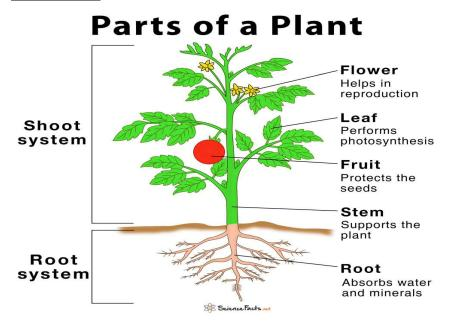
YEAR/ LEVEL : 3

Parts of a plant

Plants have common external parts for survival.

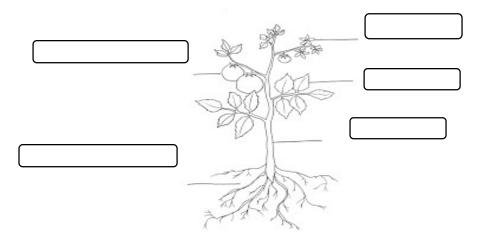
Plants have special parts in order to survive in the environment. Plants have root, stem, leaves and flowers which perform different functions.

Lesson Notes



<u>Activity</u>

Label The Parts Of A Plant



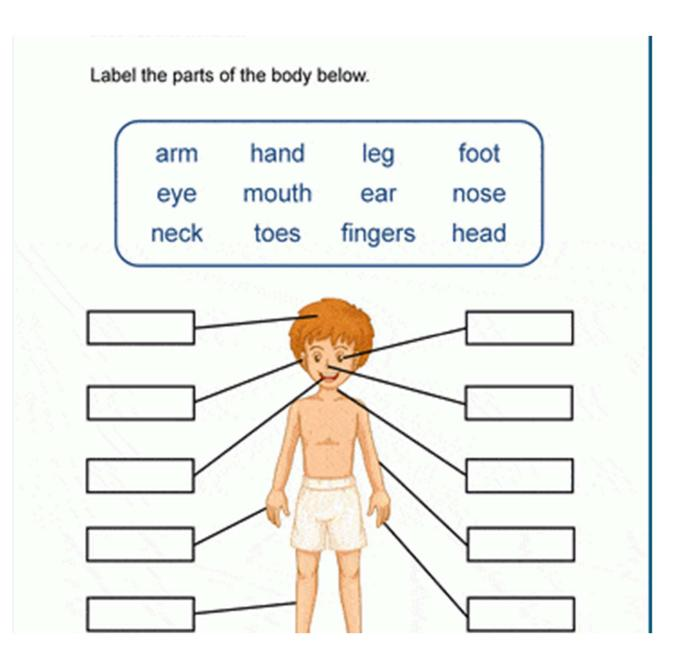
Sangam Education Board – Online Resources

WEEKLY HOME STUDY PACKAGE #24

SUBJECT: HEALTHY LIVING

YEAR/ LEVEL: 3

REVISION



WEEKLY HOME STUDY PACKAGE #24

SUBJECT: SOCIAL STUDIES

YEAR/ LEVEL: 3

REVISION

FAMILY AND FAMILY RELATIONSHIPS

Tree family	members	names	group
-------------	---------	-------	-------

- 1. Family is a _____ of people who live together in a home.
- 2. The people that I live with are my family _____.
- 3. We use special _____ to call each other in the family.
- 4. A family _____ is a diagram that shows relationships in a _____.

Different roles in the family.

hel	lp	cooks	cleans	head	earns	house
-----	----	-------	--------	------	-------	-------

- 1. Mother _____ the food and _____ the house.
- 2. Father is the _____ of the family. He _____ money and supports the family.
- 3. Children _____ in cleaning the _____ and compound.

Draw and colour your family

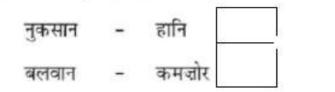
<u>1076 NADI SANGAM SCHOOL</u> WEEKLY HOME STUDY PACKAGE #24

SUBJECT: HINDI	YEAR/ LEVEL:3
STRAND	Reading and Viewing
CONTENT LEARNING OUTCOME	Recognize that written materials are representatives of real and imaginary experiences
TOPIC	Comprehension (पाठ-बोधन)

नीचे लिखे वाक्यों को पढ़कर दिए गए प्रश्नों के उत्तर लिखो-

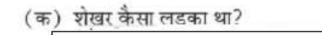
उनके पड़ोस में शेखर नाम का एक लड़का रहता था। बारह वर्ष तक शेखर बहुत ही शरारती था। आस-पास के सभी बच्चों को बहुत तंग करता था। किसी की गेंद छीन लेता, किसी का खिलौना तोड़ देता, किसी की पतंग फाड़ देता। नुकसान होने पर भी उसे कोई बच्चा कुछ नहीं कह सकता था क्योंकि वह काफी बलवान था। गली के सारे बच्चे उससे डरते थे। यदि कोई बच्चा उसकी शिकायत करता तो वह उसे अकेला पाकर खूब मारता था। बच्चों ने मिलकर तय किया कि ऐसे बच्चे से कोई बात नहीं करेगा।

1. विलोम शब्द में 🗸 का निशान लगाओ-





2. प्रश्नों के उत्तर लिखो-



- (ख) कोई बच्चा शेखर को क्यों नहीं कछ बोलता था?
- (ग) सभी बच्चों ने मिलकर क्या तय किया?